POSC09100A-25 series

9V / 1A Wall mounted type AC/DC adaptor



■ Features:

- Universal AC input / Full range
- ErP step II / CEC level VI compliance
 - MTBF > 100.000 h

• Protections: Overload / Short circuit / Over Voltage











ELECTRICAL SPECIFICATION

MODEL	POSC09100A-25	
OUTPUT		
Rated Voltage	9V	
Rated Current	1A	
Current Range	0÷1A	
Rated Power	9W	
Line Regulation	± 5%	
Load Regulation	± 5%	
Tolerance [3]	± 8%	
Ripple & Noise (max.) [2]	200mV _{P-P}	
Rise Time [4]	30ms / 230VAC at 10% to 90% load	
Hold up Time (typ.)	3ms / 230VAC at full load	

INPUT	
Voltage Range	90 ÷ 264VAC
Frequency Range	47 ÷ 63Hz
Efiiciency (typ.)	81.34% - Input115/230Vac / Average(25%+50%+75%+100%)/4
AC Current (typ.)	0.4A / 230VAC
No load Power Consumption (max.)	<0.10W

PROTECTIONS	
Overload	1.1A-1.8A
	Auto-recovery.
Short Circuit	Type: hiccup mode, auto-recovery.
Over Voltage	Type: auto-recovery.

POSC09100A-25 series



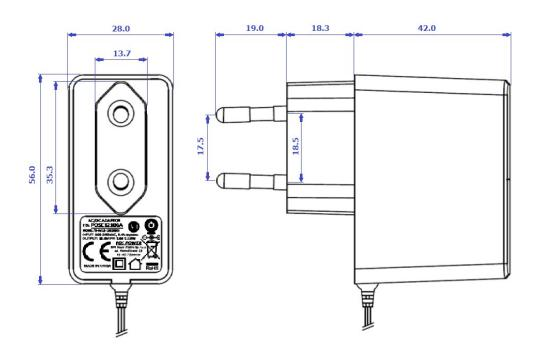
9V / 1A Wall mounted type AC/DC adaptor

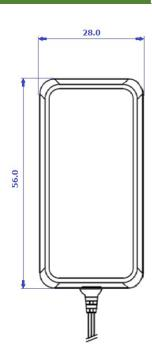
WORKING ENVIRONMENT		
Working Temperature	-5°C ÷ 40°C	
Working Humidity	5 ÷ 95% RH non-condensing	
Storage Temperature and Humidity	-40°C ÷ 85°C, 5 ÷ 90% RH non-condensing	

SAFETY and EMC REGULATIONS			
Safety Standards	Compliance to EN 62368		
Withstand Voltage	IN/OUT: 3.6kVAC		
Isolation Resistance	IN/OUT: 50MΩ/500VDC/25°C/70%		
EMC Emission	Compliance to EN55032		
EMC Immunity	Compliance to EN61000-4-2, -3, -4, -5		
Harmonic Current	Compliance to EN61000-3-3; EN61000-3-2		

OTHERS		
DC wire and plug	Wire: 22AWG*2C, length = 1500mm	Plug: 2.5/5.5mm
Net Weight / Dimensions	73g / 56.0 x 28.0 x 42.0mm (L x W x H)	

MECHANICAL SPECIFICATION



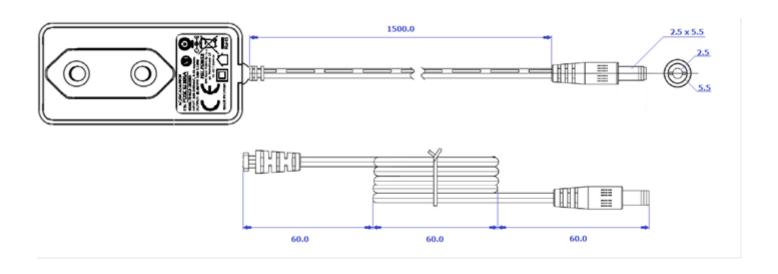


POSC09100A-25 series



9V / 1A Wall mounted type AC/DC adaptor

MECHANICAL SPECIFICATION: DC wire and plug



MODEL	DC PLUG	X [mm}	Y [mm]	Polarity
POSC09100A-25	5.5x2.5	5.5	2.5	Center positive

All parameters NOT specially mentioned are measured at 230VAC input, rated load and 25°C of ambient temperature.
 Ripple & noise are measured at 20MHz of bandwidth by using a 12" twisted pair-wire terminated with a 0.1μF i 47μF parallel capacitor.

^{3.} Tolerance includes set up tolerance, line regulation and load regulation.
4. Setup and rise time is measured from 0 to 90% rated output voltage.

^{5.} Power supply is considered as component not indented to apply by end-user. Power supply meets safety and EMC standards however the final equipment with power supply must be re-quality to comply with EMC Directives.