60×60×20 mm



0

San Ace 60WF 9WFA type 🛆 🖓 us

General Specifications

· Material	Frame: Plastic (Flammability: UL 94V-0), Impeller: Plastic (Flammability: UL 94V-0)
· Expected life	See the table below. (L10 life: 90% survival rate for continuous operation in free air at 60°C, rated voltage) Expected life at 40°C is for reference only.
· Motor protection function	Locked rotor burnout protection, Reverse polarity protection For details, please refer to p. 573.
· Dielectric strength	50/60 Hz, 500 VAC, for 1 minute (between lead wire conductors and frame)
· Insulation resistance	10 $M\Omega$ or more with a 500 VDC megger (between lead wire conductors and frame)
· Sound pressure level (SPL)	At 1 m away from the air inlet
· Storage temperature	-30 to +70°C (Non-condensing)
· Lead wire	$\oplus Red \ominus Black$ Sensor Yellow
· Mass	85 g
This fan can be used in environments wit	th ail mist *

This fan can be used in environments with oil mist.*

* Environment where cutting oil creates oil mist. Conduct a product evaluation with the type of oil to be used.

Specifications

The models listed below have ribs and pulse sensors.

Model no.	Rated voltage	Operating voltage range	Rated current	Rated input	Rated speed	Max. airflow		Max. static pressure		SPL	Operating temperature	Expected life
	[V]	[V]	[A]	[W]	[min ⁻¹]	[m³/min]	[CFM]	[Pa]	[inchH ₂ 0]	[dB (A)]	[°C]	[h]
9WFA0624G6001	24	15 to 27.6	0.16	3.8	7700	0.79	27.9	158	0.63	48	-20 to +70	40000/60°C (70000/40°C)

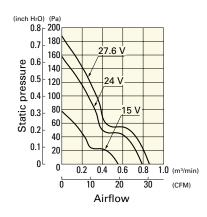
The following sensor and control options are available for selection.

Available for all models. Without sensor Lock sensor

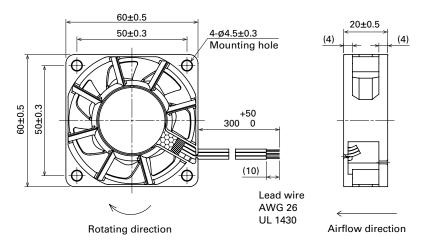
Airflow - Static Pressure Characteristics

9WFA0624G6001 With pulse sensor

Operating voltage range

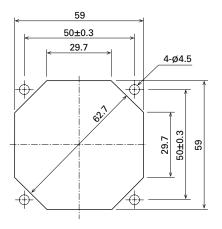


Dimensions (unit: mm)



Reference Dimensions of Mounting Holes and Vent Opening (unit: mm)

Inlet side, Outlet side



Options

Finger guards

page: p. 558

Model no.: 109-139E, 109-139H