DMG48270C043_04WTC

Features:

- Based on T5L0, running DGUS II system, commercial grade.
- 4.3-inch, 480*272 Pixels resolution, 262K Colors, TV-TN-TFT-LCD.
- Capacitive touch screen.



1. Hardware and interface

1.1Hardware interface



Hardware interface

1.2 Hardware and interface description

No.	Name	Description
1	T5L0 ASIC	Developed by DWIN. Mass production in 2020,1MBytes Nor Flash on the chip, 512KBytes used to store the user database. Rewrite cycle: over 100,000 times
2	LCM interface	FPC40_0.5mm, RGB interface
3	CTP interface	COB structure, IIC interface
4	User interface	10Pin_1.0mm latching socket for power supply and serial communication. Download rate(typical value): 12KByte/s
5	Flash	16MBytes NOR Flash, for fonts, pictures and audio files. Rewrite cycle: over 100,000 times
6	Buzzer	3V passive buzzer. Power: <1W
7	SD card interface	FAT32. Download files by SD interface can be displayed in statistics. Download rate: 4Mb/s
8	PGT05 interface	When product crashes by accident, you can use PGT05 to update DGUS kernel and make the product return to normal

2. Specification parameters

2.1Display parameters

LCD Type	TV-TN, TFT LCD
Viewing Angle	TV viewing angle, 70°/70°/40°/30° (L/R/U/D)
Resolution	480×272 pixels (0°/90°/180°/270°)
Color	18-bit 6R6G6B
Active Area (A.A.)	95.04mm (W)×53.86mm (H)
View Area (V.A.)	-
Backlight Mode	LED
Backlight Service Life	>20000 hours (Time of the brightness decaying to 50% on the condition of continuous working with the maximum brightness)
Brightness	250nit
Brightness Control	0~100 grade (When the brightness is adjusted to 1%~30% of the maximum brightness, flickering may occur and is not recommended to use in this range)
Note:You can use dynam for a long time.	ic screen saver wallpapers to avoid afterimages caused by fixed page display

2.2 Touch parameters

Туре	CTP (Capacitive touch panel)
Structure	G+G structure with surface cover of Asahi tempered glass
Touch Mode	Single point touch, support continuous sliding touch
Surface Hardness	6Н
Light Transmittance	Over 90%
Life	Over 1,000,000 times touch

2.3 Serial interface parameters

Mode	UART2: ON=TTL/CMOS; OFF=RS232 UART4: ON=TTL/CMOS; OFF=RS232 (Only available after OS configuration)							
	Test Condition	Min	Тур	Max	Unit			
	Output 1, lout = -4mA	2.7	3.2	-	V			
Voltage Level	Output 0, lout = 4mA	-	0.1	0.4	v			
	Input 1	2.4	3.3	5.5	V			
	Input 0	0	-	1.0	V			
Baud Rate 3150~3225600bps, typical value of 115200bps					,			
Data Format	UART2: N81 UART4: N81/E81/O81/N82 , 4 modes (OS configuration)							
Interface Cable	10Pin_1.0mm	10Pin_1.0mm						

2.4 Electrical specifications

Rated Power	<5W	<5W					
Operating Voltage	4.5~5.5V, typica	4.5~5.5V, typical value of 5V					
	200mA	VCC=5V, max backlight					
Operating Current	70mA	VCC=5V, backlight off					
Recommended power supply: 5V 1A DC							

2.5 Operating environment

Operating Temperature	-10℃~60℃ (5V @ 60% RH)
Storage Temperature	-20℃~70℃
Conformal Coating	None
Operating Humidity	10%~90%RH, typical value of 60% RH

3. Reliability test

3.1 Electrostatic discharge test

■ Test standard : □EN 61000-4-2:2009 ☑IEC 61000-4-2:2008 □GB/T

Other:

Table 1:	Electrostatic Discharge Immunity (Air Discharge)

	Test Levels							
Test Points Locations	-2kV	+2kV	-4kV	+4kV	-8kV	+8kV	-15kV	+15kV
Screen					12	A		$\langle \cdot \rangle$
/	/	/	/	/	1	1	1	1
/	1	/	1	1	/	/	1	1

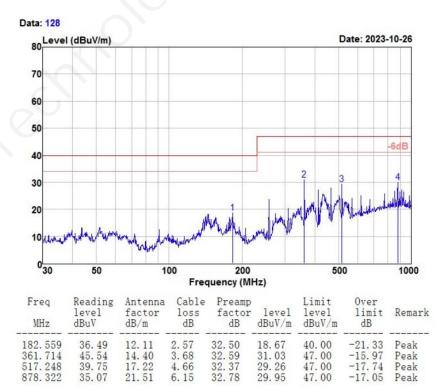
Table 2: Electrostatic Discharge Immunity (Direct Contact)

Test Points Locations				Test L	evels			
	-2kV	+2kV	-4kV	+4kV	-6kV	+6kV	-8kV	+8kV
Frame					B	B		
. /	/	/	/	/	1	Í	/	1
1	/	1	/	/		1	/	1

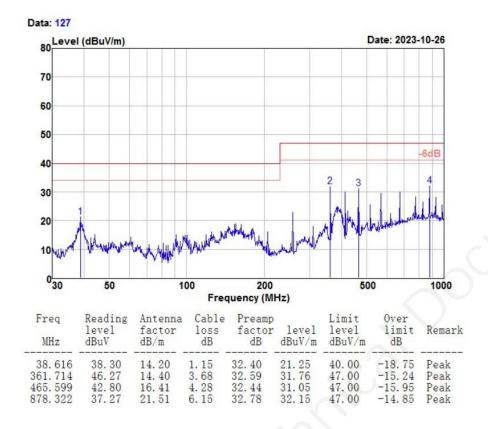
3.2 RE test

Test Item	Test Standard	Result
RE	ClassA-6dB	Normal operation

HORIZONTAL



VERTICAL



Performance Criterion:

A. Normal performance within limits specified by the manufacturer, requestor or purchaser;

B. Temporary loss of function or degradation of performance which ceases after the disturbance ceases, and

from which the equipment under test recovers its normal performance, without operator intervention;

C. Temporary loss of function or degradation of performance, the correction of which requires operator intervention;

D. Loss of function or degradation of performance which is not recoverable, due to damage to hardware or software, or loss of data.

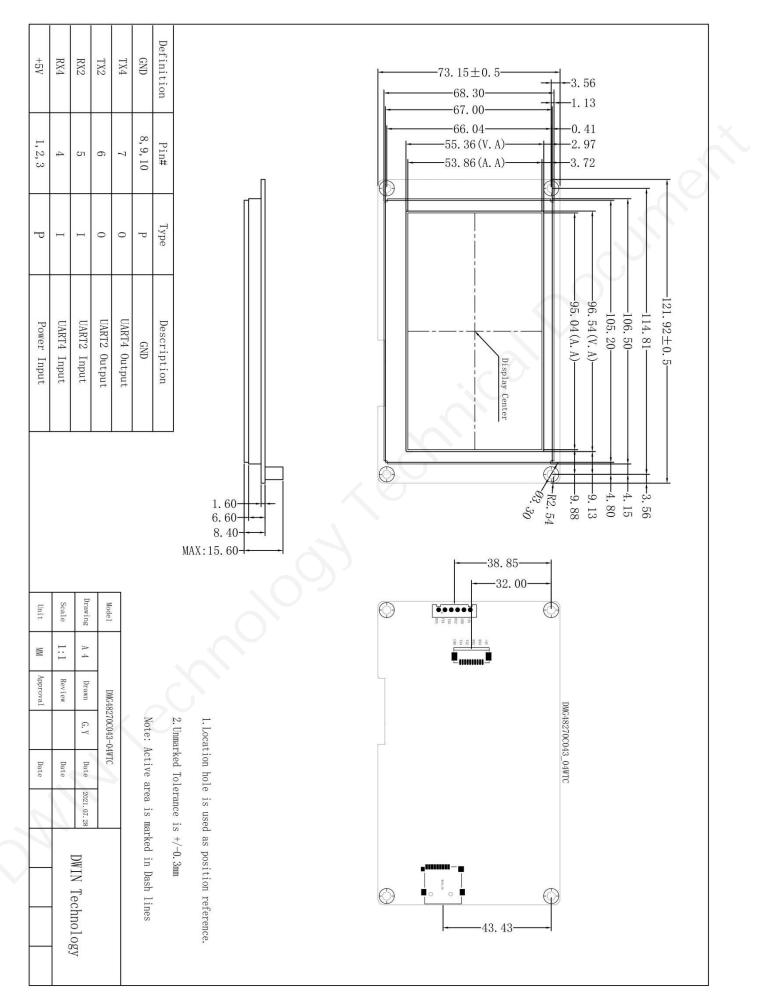
DWI

Professional, Creditable, Successful

4. Packaging	& dimensions						
Form Factor	121.92mm (W)×73.15mm (H)×15.60mm (T)						
Installation Dimensions	Positioning hole: 106.50(+0.3mm)×68.30(+0.3mm)						
Net Weight	125g						
Packaging Stan	dards			0			
Model	Dimensions	Layer	Quantity/Layer	Quantity(Pcs)			
Carton1:	220mm(L)×160mm(W)×47mm (H)	1	2	2			
Carton2:	250mm(L)×200mm(W)×80mm (H)	2	2	4			
Carton3:	320mm(L)×270mm(W)×80mm (H)	2	4	8			
Carton4:	450mm(L)×350mm(W)×300mm(H)	2	30	60			
Carton5:	600mm(L)×450mm(W)×300mm(H)	2	60	120			


Disclaimer: The product design is subject to alternation and improvement without prior notice.





5. Debugging tools

It is recommended for new users of DWIN smart LCMs to purchase official accessories. For more details, please refer to customer service center.



6. T5L series IC features

(1) Mature and stable 8051 core which is the most widely used with the maximum operating frequency of T5L is up

to 250MHz, 1T(single instruction cycle)high speed operation.

- (2) Separate GUI CPU Core running DGUS II System:
 - High-speed display memory, 2.4GB/S bandwidth.

• 2D hardware acceleration, the decompression speed of JPEG is up to 200fps@1280*800 and the UI with animation and icons as its main feature is extremely cool and smooth.

- Images and icons stored in JPEG format. Adopt Low-cost 16Mbytes SPI Flash.
- Support CTP or RTP with adjustable sensitivity and maximum 400 Hz touch frequency.
- 1-way 15bit 32Ksps PWM digital power amplifier driver loudspeaker, save power amplifier cost and achieve

high signal-to-noise ratio and sound quality restoration.

- 128Kbytes variable storage space for exchanging data with OS CPU Core and memory.
- Support DGUS development and simulation on PC. Support background remote upgrade.
- (3) Separate CPU (OS CPU) core runs user 8051 code or DWIN OS system and user CPU is omitted in practical application:
 - Standard 8051 architecture and instruction set, 64Kbytes code space, 32Kbytes on-chip RAM.
 - 64 bit integer mathematical operation unit (MDU), including 64 bit MAC and 64 bit divider.
 - 28 IOs, 4-channel UARTs, 1-channel CAN, up to 8-channel 12-bit A/Ds and 2-channel 16-bit PWM of adjustable resolution.
 - Support IAP on-line simulation and debugging with unlimited number of breakpoints.
 - Upgrade code online through DGUS system.
- (4) 1Mbytes on-chip Flash with DWIN patent encryption technology ensure code and data security.
- (5) Operating temperature ranges from -40°C to +85°C(IC operating temperature customizable from -55°C to 105°C).

DWIN encourages users to design your own customized product based on T5L

7. Revision records

Rev	Revise Date	Content	Editor
00	2023-11-29	First Edition	Xu Ying

Please contact us if you have any questions about the use of this document or our products, or if you would like to know the latest information about our products:

- Customer service Tel: +86 400 018 9008
- Customer service email: dwinhmi@dwin.com.cn
- DWIN Developer Forum: <u>https://forums.dwin-global.com/</u>

Thank you all for continuous support of DWIN, and your approval is the driving force of our progress!