

RJ45 male 0° / RJ45 male 0° shielded

FRNC/LS0H 4x2xAWG27 shielded bu UL 30m

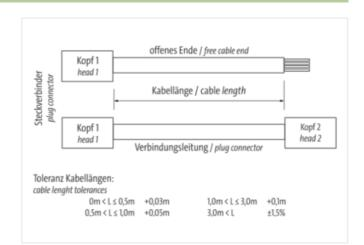
Art.No.: 7000-74711-8783000 Weight: 1.443 Country of origin: HU Model designation: MSRAL0-RA-8p8c878 30.0

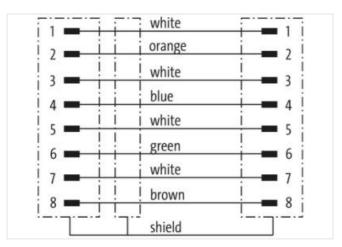
Ethernet CAT6A Male straight – male straight RJ45 – RJ45, 8-pole shielded without cable sleeves Further cable lengths on request. Plastic housings with good resistance against chemicals and oils. The resistance to aggressive media should be individually tested for your application. Further details on request.

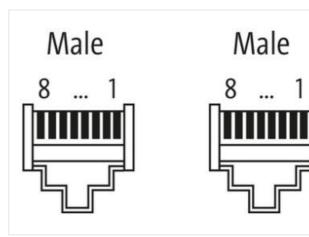
Link to Product

Illustration



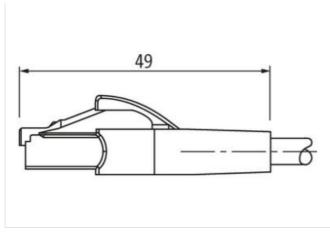






The information in this Product-PDF has been compiled with the utmost care. Liability for the correctness completeness and topicality of the information is restricted to gross negligence. Version: 2025-06-05





Product may differ from Image



Cable length	30 m
Side 1	
Mounting method	inserted
Family construction form	RJ45
Gender	male
Cable outlet	straight
No. of poles	8
Degree of protection (EN IEC 60529)	IP20
Side 2	
Mounting method	inserted
Family construction form	RJ45
Gender	male
Cable outlet	straight
No. of poles	8
Degree of protection (EN IEC 60529)	IP20
Commercial data	
ECLASS-6.0	27061801
ECLASS-6.1	27060307
ECLASS-7.0	27060307
ECLASS-8.0	27060307
ECLASS-9.0	27060307
ECLASS-10.1	27060307
ECLASS-11.1	27060307
ECLASS-12.0	27060307
ETIM-5.0	EC002599
customs tariff number	85444210
customs tariff number	85444210
EAN	4048879785181
EAN	4048879785181
Packaging unit	1
Packaging unit	1
Electrical data Supply	

The information in this Product-PDF has been compiled with the utmost care. Liability for the correctness completeness and topicality of the information is restricted to gross negligence. Version: 2025-06-05



Operating voltage DC max.	60 V
Operating voltage DC max. (UL-listed)	25 V
Current operating per contact max.	1,5 A
Industrial communication	
	CAT6A
Transfer parameters Data transmission rate max.	10 GBit/s
Diagnostics	
Status indication LED	no
Device protection Electrical	
Degree of protection (EN IEC 60529)	IP20
Pollution Degree	3
Rated surge voltage	1 kV
Material group (IEC 60664-1)	
Mechanical data	
Contour for corrugated hose	without
-	
Mechanical data Material data	
Material housing	PUR
Locking material	РА
Mechanical data Mounting data	
Looking techniques	Snap-in connector
Environmental characteristics Climatic	
Operating temperature min.	-25 °C
Operating temperature max.	85 °C
Additional condition temperature range	depending on cable quality
Important installation notes	
Note on strain relief	Protect the connectors by suitable measures from mechanical loads, e.g. by the usage of cable ties.
Note on bending radius	Attention: Observe the permissible bending radii when laying cables, as the IP protection class can be endangered by excessive bending forces.
Installation Cable	
wire arrangement	white, blue, white, orange, white, green, white, brown
Cable identification	
Cable identification Jacket Color	878
Jacket Color	
	878 blue
Jacket Color Amount stranding	878 blue 4
Jacket Color Amount stranding Stranding	878 blue 4 2 wires twisted
Jacket Color Amount stranding Stranding Amount stranding (type 2)	878 blue 4 2 wires twisted 1
Jacket Color Amount stranding Stranding Amount stranding (type 2) Stranding (type 2)	878 blue 4 2 wires twisted 1 4 Stranded joints twisted
Jacket Color Amount stranding Stranding Amount stranding (type 2) Stranding (type 2) Cable shielding (type)	878 blue 4 2 wires twisted 1 4 Stranded joints twisted copper braiding, bare
Jacket Color Amount stranding Stranding Amount stranding (type 2) Stranding (type 2) Cable shielding (type) wire arrangement	878 blue 4 2 wires twisted 1 4 Stranded joints twisted copper braiding, bare white, blue, white, orange, white, green, white, brown
Jacket Color Amount stranding Stranding Amount stranding (type 2) Stranding (type 2) Cable shielding (type) wire arrangement Material jacket	878 blue 4 2 wires twisted 1 4 Stranded joints twisted copper braiding, bare white, blue, white, orange, white, green, white, brown FRNC
Jacket Color Amount stranding Stranding Amount stranding (type 2) Stranding (type 2) Cable shielding (type) wire arrangement Material jacket Outer-diameter (jacket)	878 blue 4 2 wires twisted 1 4 Stranded joints twisted copper braiding, bare white, blue, white, orange, white, green, white, brown FRNC 6 mm
Jacket Color Amount stranding Stranding Amount stranding (type 2) Stranding (type 2) Cable shielding (type) wire arrangement Material jacket Outer-diameter (jacket) Tolerance outer diameter (sheath)	878 blue 4 2 wires twisted 1 4 Stranded joints twisted copper braiding, bare white, blue, white, orange, white, green, white, brown FRNC 6 mm ± 5 %
Jacket Color Amount stranding Stranding Amount stranding (type 2) Stranding (type 2) Cable shielding (type) wire arrangement Material jacket Outer-diameter (jacket) Tolerance outer diameter (sheath) Material wire insulation	878 blue 4 2 wires twisted 1 4 Stranded joints twisted copper braiding, bare white, blue, white, orange, white, green, white, brown FRNC 6 mm ± 5 % FRNC
Jacket Color Amount stranding Stranding Amount stranding (type 2) Stranding (type 2) Cable shielding (type) wire arrangement Material jacket Outer-diameter (jacket) Tolerance outer diameter (sheath) Material wire insulation Amount wires	878 blue 4 2 wires twisted 1 4 Stranded joints twisted copper braiding, bare white, blue, white, orange, white, green, white, brown FRNC 6 mm ± 5 % FRNC 8
Jacket Color Amount stranding Stranding Amount stranding (type 2) Stranding (type 2) Cable shielding (type) wire arrangement Material jacket Outer-diameter (jacket) Tolerance outer diameter (sheath) Material wire insulation Amount wires Amount strands (wire)	878 blue 4 2 wires twisted 1 4 Stranded joints twisted copper braiding, bare white, blue, white, orange, white, green, white, brown FRNC 6 mm ± 5 % FRNC 8 7
Jacket Color Amount stranding Stranding Amount stranding (type 2) Stranding (type 2) Cable shielding (type) wire arrangement Material jacket Outer-diameter (jacket) Tolerance outer diameter (sheath) Material wire insulation Amount wires Amount strands (wire) Diameter of single wires	878 blue 4 2 wires twisted 1 4 Stranded joints twisted copper braiding, bare white, blue, white, orange, white, green, white, brown FRNC 6 mm ± 5 % FRNC 8 7 27 AWG
Jacket Color Amount stranding Stranding Amount stranding (type 2) Stranding (type 2) Cable shielding (type) wire arrangement Material jacket Outer-diameter (jacket) Tolerance outer diameter (sheath) Material wire insulation Amount wires Amount strands (wire) Diameter of single wires Conductor crosssection (wire)	878 blue 4 2 wires twisted 1 4 Stranded joints twisted copper braiding, bare white, blue, white, orange, white, green, white, brown FRNC 6 mm ± 5 % FRNC 8 7 27 AWG 27 AWG
Jacket Color Amount stranding Stranding Amount stranding (type 2) Stranding (type 2) Cable shielding (type) wire arrangement Material jacket Outer-diameter (jacket) Tolerance outer diameter (sheath) Material wire insulation Amount wires Amount strands (wire) Diameter of single wires Conductor crosssection (wire) Material conductor wire	878 blue 4 2 wires twisted 1 4 Stranded joints twisted copper braiding, bare white, blue, white, orange, white, green, white, brown FRNC 6 mm ± 5 % FRNC 8 7 27 AWG 27 AWG Stranded copper wire, bare
Jacket Color Amount stranding Stranding Amount stranding (type 2) Stranding (type 2) Cable shielding (type) wire arrangement Material jacket Outer-diameter (jacket) Tolerance outer diameter (sheath) Material wire insulation Amount wires Amount strands (wire) Diameter of single wires Conductor crosssection (wire) Material conductor wire Min. operating temperature (static)	878 blue 4 2 wires twisted 1 4 Stranded joints twisted copper braiding, bare white, blue, white, orange, white, green, white, brown FRNC 6 mm ± 5 % FRNC 8 7 27 AWG 27 AWG Stranded copper wire, bare -20 °C

The information in this Product-PDF has been compiled with the utmost care. Liability for the correctness completeness and topicality of the information is restricted to gross negligence. Version: 2025-06-05



Flame resistance

UL 1581 § 1090 | IEC 60332-2-2 | UL 1581 § 1100 FT2

chemical resistance	Good, application-related testing
Gasoline resistance	Good, application-related testing
Oil resistance	Good, application-related testing DIN EN 60811-404
Bending radius (dynamic)	5 x Outer diameter

The information in this Product-PDF has been compiled with the utmost care. Liability for the correctness completeness and topicality of the information is restricted to gross negligence. Version: 2025-06-05