

RJ45 male 0° / RJ45 male 0° shielded

FRNC/LS0H 4x2xAWG27 shielded bu UL 12,5m

Art.No.: 7000-74711-8781250

Weight: 0.596 Country of origin: HU

Model designation: MSRAL0-RA-8p8c878 12.5

Ethernet CAT6A
Male straight – male straight
RJ45 – RJ45, 8-pole
shielded
without cable sleeves


Further cable lengths on request.

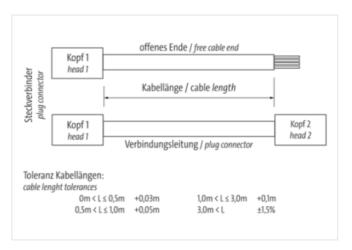
Plastic housings with good resistance against chemicals and oils.

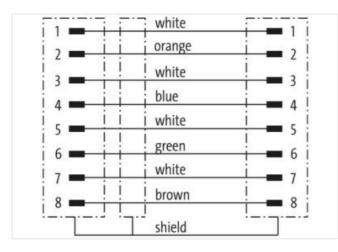
The resistance to aggressive media should be individually tested for your application. Further details on request.

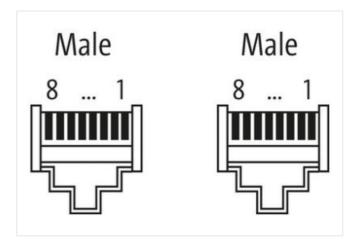
Link to Product

Illustration



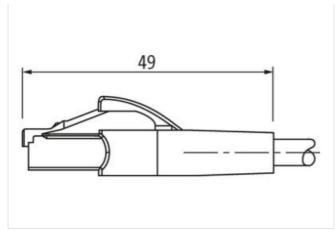








stay connected



Product may differ from Image











Cable length	12,5 m
Side 1	
Mounting method	inserted
Family construction form	RJ45
Gender	male
Cable outlet	straight
No. of poles	8
Degree of protection (EN IEC 60529)	IP20
Side 2	
Mounting method	inserted
Family construction form	RJ45
Gender	male
Cable outlet	straight
No. of poles	8
Degree of protection (EN IEC 60529)	IP20
Commercial data	
ECLASS-6.0	27061801
ECLASS-6.1	27060307
ECLASS-7.0	27060307
ECLASS-8.0	27060307
ECLASS-9.0	27060307
ECLASS-10.1	27060307
ECLASS-11.1	27060307
ECLASS-12.0	27060307
ETIM-5.0	EC002599
customs tariff number	85444210
customs tariff number	85444210
EAN	4048879606417
EAN	4048879606417
Packaging unit	1
Packaging unit	1
Electrical data Supply	



stay connected

Operating voltage DC max.	60 V
Operating voltage DC max. (UL-listed)	25 V
Current operating per contact max.	1,5 A
Industrial communication	
Transfer parameters	CAT6A
Data transmission rate max.	10 GBit/s
Diagnostics	
Status indication LED	no
Device protection Electrical	
Degree of protection (EN IEC 60529)	IP20
Pollution Degree	3
Rated surge voltage	1 kV
Material group (IEC 60664-1)	
Mechanical data	
Contour for corrugated hose	without
Mechanical data Material data	
Material housing	PUR
Locking material	PA
Mechanical data Mounting data	
Looking techniques	Snap-in connector
Environmental characteristics Climatic	
	-25 °C
Operating temperature min. Operating temperature max.	85 °C
Operating temperature max.	65 0
Additional condition tomporature range	depending on cable quality
Additional condition temperature range	depending on cable quality
Important installation notes	
, ,	Protect the connectors by suitable measures from mechanical loads, e.g. by the usage of cable ties.
Important installation notes	
Important installation notes Note on strain relief	Protect the connectors by suitable measures from mechanical loads, e.g. by the usage of cable ties. Attention: Observe the permissible bending radii when laying cables, as the IP protection class can be
Important installation notes Note on strain relief Note on bending radius	Protect the connectors by suitable measures from mechanical loads, e.g. by the usage of cable ties. Attention: Observe the permissible bending radii when laying cables, as the IP protection class can be
Important installation notes Note on strain relief Note on bending radius Installation Cable	Protect the connectors by suitable measures from mechanical loads, e.g. by the usage of cable ties. Attention: Observe the permissible bending radii when laying cables, as the IP protection class can be endangered by excessive bending forces.
Important installation notes Note on strain relief Note on bending radius Installation Cable wire arrangement	Protect the connectors by suitable measures from mechanical loads, e.g. by the usage of cable ties. Attention: Observe the permissible bending radii when laying cables, as the IP protection class can be endangered by excessive bending forces. white, blue, white, orange, white, green, white, brown
Important installation notes Note on strain relief Note on bending radius Installation Cable wire arrangement Cable identification	Protect the connectors by suitable measures from mechanical loads, e.g. by the usage of cable ties. Attention: Observe the permissible bending radii when laying cables, as the IP protection class can be endangered by excessive bending forces. white, blue, white, orange, white, green, white, brown 878
Important installation notes Note on strain relief Note on bending radius Installation Cable wire arrangement Cable identification Jacket Color	Protect the connectors by suitable measures from mechanical loads, e.g. by the usage of cable ties. Attention: Observe the permissible bending radii when laying cables, as the IP protection class can be endangered by excessive bending forces. white, blue, white, orange, white, green, white, brown 878 blue
Important installation notes Note on strain relief Note on bending radius Installation Cable wire arrangement Cable identification Jacket Color Amount stranding	Protect the connectors by suitable measures from mechanical loads, e.g. by the usage of cable ties. Attention: Observe the permissible bending radii when laying cables, as the IP protection class can be endangered by excessive bending forces. white, blue, white, orange, white, green, white, brown 878 blue
Important installation notes Note on strain relief Note on bending radius Installation Cable wire arrangement Cable identification Jacket Color Amount stranding Stranding	Protect the connectors by suitable measures from mechanical loads, e.g. by the usage of cable ties. Attention: Observe the permissible bending radii when laying cables, as the IP protection class can be endangered by excessive bending forces. white, blue, white, orange, white, green, white, brown 878 blue 4 2 wires twisted
Important installation notes Note on strain relief Note on bending radius Installation Cable wire arrangement Cable identification Jacket Color Amount stranding Stranding Amount stranding (type 2)	Protect the connectors by suitable measures from mechanical loads, e.g. by the usage of cable ties. Attention: Observe the permissible bending radii when laying cables, as the IP protection class can be endangered by excessive bending forces. white, blue, white, orange, white, green, white, brown 878 blue 4 2 wires twisted
Important installation notes Note on strain relief Note on bending radius Installation Cable wire arrangement Cable identification Jacket Color Amount stranding Stranding Amount stranding (type 2) Stranding (type 2) Cable shielding (type) wire arrangement	Protect the connectors by suitable measures from mechanical loads, e.g. by the usage of cable ties. Attention: Observe the permissible bending radii when laying cables, as the IP protection class can be endangered by excessive bending forces. white, blue, white, orange, white, green, white, brown 878 blue 4 2 wires twisted 1 4 Stranded joints twisted copper braiding, bare white, blue, white, orange, white, green, white, brown
Important installation notes Note on strain relief Note on bending radius Installation Cable wire arrangement Cable identification Jacket Color Amount stranding Stranding Amount stranding (type 2) Stranding (type 2) Cable shielding (type) wire arrangement Material jacket	Protect the connectors by suitable measures from mechanical loads, e.g. by the usage of cable ties. Attention: Observe the permissible bending radii when laying cables, as the IP protection class can be endangered by excessive bending forces. white, blue, white, orange, white, green, white, brown 878 blue 4 2 wires twisted 1 4 Stranded joints twisted copper braiding, bare white, blue, white, orange, white, green, white, brown FRNC
Important installation notes Note on strain relief Note on bending radius Installation Cable wire arrangement Cable identification Jacket Color Amount stranding Stranding Amount stranding (type 2) Stranding (type 2) Cable shielding (type) wire arrangement Material jacket Outer-diameter (jacket)	Protect the connectors by suitable measures from mechanical loads, e.g. by the usage of cable ties. Attention: Observe the permissible bending radii when laying cables, as the IP protection class can be endangered by excessive bending forces. white, blue, white, orange, white, green, white, brown 878 blue 4 2 wires twisted 1 4 Stranded joints twisted copper braiding, bare white, blue, white, orange, white, green, white, brown FRNC 6 mm
Important installation notes Note on strain relief Note on bending radius Installation Cable wire arrangement Cable identification Jacket Color Amount stranding Stranding Amount stranding (type 2) Stranding (type 2) Cable shielding (type) wire arrangement Material jacket Outer-diameter (jacket) Tolerance outer diameter (sheath)	Protect the connectors by suitable measures from mechanical loads, e.g. by the usage of cable ties. Attention: Observe the permissible bending radii when laying cables, as the IP protection class can be endangered by excessive bending forces. white, blue, white, orange, white, green, white, brown 878 blue 4 2 wires twisted 1 4 Stranded joints twisted copper braiding, bare white, blue, white, orange, white, green, white, brown FRNC 6 mm ± 5 %
Important installation notes Note on strain relief Note on bending radius Installation Cable wire arrangement Cable identification Jacket Color Amount stranding Stranding Amount stranding (type 2) Stranding (type 2) Cable shielding (type) wire arrangement Material jacket Outer-diameter (jacket) Tolerance outer diameter (sheath) Material wire insulation	Protect the connectors by suitable measures from mechanical loads, e.g. by the usage of cable ties. Attention: Observe the permissible bending radii when laying cables, as the IP protection class can be endangered by excessive bending forces. white, blue, white, orange, white, green, white, brown 878 blue 4 2 wires twisted 1 4 Stranded joints twisted copper braiding, bare white, blue, white, orange, white, green, white, brown FRNC 6 mm ± 5 % FRNC
Important installation notes Note on strain relief Note on bending radius Installation Cable wire arrangement Cable identification Jacket Color Amount stranding Stranding Amount stranding (type 2) Stranding (type 2) Cable shielding (type) wire arrangement Material jacket Outer-diameter (jacket) Tolerance outer diameter (sheath) Material wire insulation Amount wires	Protect the connectors by suitable measures from mechanical loads, e.g. by the usage of cable ties. Attention: Observe the permissible bending radii when laying cables, as the IP protection class can be endangered by excessive bending forces. white, blue, white, orange, white, green, white, brown 878 blue 4 2 wires twisted 1 4 Stranded joints twisted copper braiding, bare white, blue, white, orange, white, green, white, brown FRNC 6 mm ± 5 % FRNC 8
Important installation notes Note on strain relief Note on bending radius Installation Cable wire arrangement Cable identification Jacket Color Amount stranding Stranding Amount stranding (type 2) Cable shielding (type) wire arrangement Material jacket Outer-diameter (jacket) Tolerance outer diameter (sheath) Material wire insulation Amount strands (wire)	Protect the connectors by suitable measures from mechanical loads, e.g. by the usage of cable ties. Attention: Observe the permissible bending radii when laying cables, as the IP protection class can be endangered by excessive bending forces. white, blue, white, orange, white, green, white, brown 878 blue 4 2 wires twisted 1 4 Stranded joints twisted copper braiding, bare white, blue, white, orange, white, green, white, brown FRNC 6 mm ± 5 % FRNC 8
Important installation notes Note on strain relief Note on bending radius Installation Cable wire arrangement Cable identification Jacket Color Amount stranding Stranding Amount stranding (type 2) Stranding (type 2) Cable shielding (type) wire arrangement Material jacket Outer-diameter (jacket) Tolerance outer diameter (sheath) Material wire insulation Amount wires Amount strands (wire) Diameter of single wires	Protect the connectors by suitable measures from mechanical loads, e.g. by the usage of cable ties. Attention: Observe the permissible bending radii when laying cables, as the IP protection class can be endangered by excessive bending forces. white, blue, white, orange, white, green, white, brown 878 blue 4 2 wires twisted 1 4 Stranded joints twisted copper braiding, bare white, blue, white, orange, white, green, white, brown FRNC 6 mm ± 5 % FRNC 8 7 27 AWG
Important installation notes Note on strain relief Note on bending radius Installation Cable wire arrangement Cable identification Jacket Color Amount stranding Stranding Amount stranding (type 2) Stranding (type 2) Cable shielding (type) wire arrangement Material jacket Outer-diameter (jacket) Tolerance outer diameter (sheath) Material wire insulation Amount wires Amount strands (wire) Diameter of single wires Conductor crosssection (wire)	Protect the connectors by suitable measures from mechanical loads, e.g. by the usage of cable ties. Attention: Observe the permissible bending radii when laying cables, as the IP protection class can be endangered by excessive bending forces. white, blue, white, orange, white, green, white, brown 878 blue 4 2 wires twisted 1 4 Stranded joints twisted copper braiding, bare white, blue, white, orange, white, green, white, brown FRNC 6 mm ± 5 % FRNC 8 7 27 AWG
Important installation notes Note on strain relief Note on bending radius Installation Cable wire arrangement Cable identification Jacket Color Amount stranding Stranding Amount stranding (type 2) Cable shielding (type 2) Cable shielding (type) wire arrangement Material jacket Outer-diameter (jacket) Tolerance outer diameter (sheath) Material wire insulation Amount wires Amount strands (wire) Diameter of single wires Conductor crosssection (wire) Material conductor wire	Protect the connectors by suitable measures from mechanical loads, e.g. by the usage of cable ties. Attention: Observe the permissible bending radii when laying cables, as the IP protection class can be endangered by excessive bending forces. white, blue, white, orange, white, green, white, brown 878 blue 4 2 wires twisted 1 4 Stranded joints twisted copper braiding, bare white, blue, white, orange, white, green, white, brown FRNC 6 mm ± 5 % FRNC 8 7 27 AWG 27 AWG Stranded copper wire, bare
Important installation notes Note on strain relief Note on bending radius Installation Cable wire arrangement Cable identification Jacket Color Amount stranding Stranding Amount stranding (type 2) Stranding (type 2) Cable shielding (type) wire arrangement Material jacket Outer-diameter (jacket) Tolerance outer diameter (sheath) Material wire insulation Amount wires Amount strands (wire) Diameter of single wires Conductor crosssection (wire) Material conductor wire Min. operating temperature (static)	Protect the connectors by suitable measures from mechanical loads, e.g. by the usage of cable ties. Attention: Observe the permissible bending radii when laying cables, as the IP protection class can be endangered by excessive bending forces. white, blue, white, orange, white, green, white, brown 878 blue 4 2 wires twisted 1 4 Stranded joints twisted copper braiding, bare white, blue, white, orange, white, green, white, brown FRNC 6 mm ± 5 % FRNC 8 7 27 AWG 27 AWG Stranded copper wire, bare -20 °C
Important installation notes Note on strain relief Note on bending radius Installation Cable wire arrangement Cable identification Jacket Color Amount stranding Stranding Amount stranding (type 2) Stranding (type 2) Cable shielding (type) wire arrangement Material jacket Outer-diameter (jacket) Tolerance outer diameter (sheath) Material wire insulation Amount wires Amount strands (wire) Diameter of single wires Conductor crosssection (wire) Material conductor wire Min. operating temperature (static) Max. operating temperature (fixed)	Protect the connectors by suitable measures from mechanical loads, e.g. by the usage of cable ties. Attention: Observe the permissible bending radii when laying cables, as the IP protection class can be endangered by excessive bending forces. white, blue, white, orange, white, green, white, brown 878 blue 4 2 wires twisted 1 4 Stranded joints twisted copper braiding, bare white, blue, white, orange, white, green, white, brown FRNC 6 mm ± 5 % FRNC 8 7 27 AWG 27 AWG Stranded copper wire, bare -20 °C 60 °C
Important installation notes Note on strain relief Note on bending radius Installation Cable wire arrangement Cable identification Jacket Color Amount stranding Stranding Amount stranding (type 2) Stranding (type 2) Cable shielding (type) wire arrangement Material jacket Outer-diameter (jacket) Tolerance outer diameter (sheath) Material wire insulation Amount wires Amount strands (wire) Diameter of single wires Conductor crosssection (wire) Material conductor wire Min. operating temperature (static)	Protect the connectors by suitable measures from mechanical loads, e.g. by the usage of cable ties. Attention: Observe the permissible bending radii when laying cables, as the IP protection class can be endangered by excessive bending forces. white, blue, white, orange, white, green, white, brown 878 blue 4 2 wires twisted 1 4 Stranded joints twisted copper braiding, bare white, blue, white, orange, white, green, white, brown FRNC 6 mm ± 5 % FRNC 8 7 27 AWG 27 AWG Stranded copper wire, bare -20 °C

The information in this Product-PDF has been compiled with the utmost care. Liability for the correctness completeness and topicality of the information is restricted to gross negligence. Version: 2025-06-05



Flame resistance	UL 1581 § 1090 IEC 60332-2-2 UL 1581 § 1100 FT2
chemical resistance	Good, application-related testing
Gasoline resistance	Good, application-related testing
Oil resistance	Good, application-related testing DIN EN 60811-404
Bending radius (dynamic)	5 x Outer diameter