

RJ45 male 0° / RJ45 male 0° shielded

FRNC/LS0H 4x2xAWG26 shielded gn UL 21m

Art.No.: 7000-74711-4782100

Weight: 0.965 Country of origin: HU

Model designation: MSRAL0-RA-8p8c478 21.0

Ethernet CAT6A
Male straight – male straight
RJ45 – RJ45, 8-pole
shielded
without cable sleeves

Further cable lengths on request.

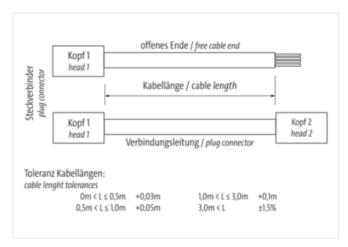
Plastic housings with good resistance against chemicals and oils.

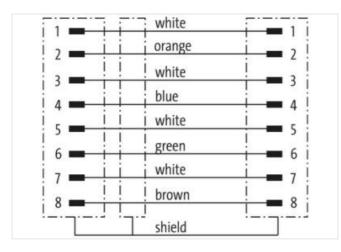
The resistance to aggressive media should be individually tested for your application. Further details on request.

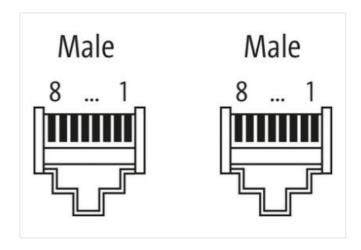
Link to Product

Illustration



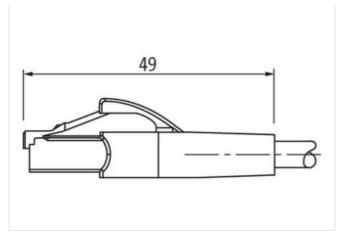








stay connected



Product may differ from Image













Cable length	21 m
Side 1	
Mounting method	inserted
Family construction form	RJ45
Gender	male
Cable outlet	straight
No. of poles	8
Degree of protection (EN IEC 60529)	IP20
Side 2	
Mounting method	inserted
Family construction form	RJ45
Gender	male
Cable outlet	straight
No. of poles	8
Degree of protection (EN IEC 60529)	IP20
Commercial data	
ECLASS-6.0	27061801
ECLASS-6.1	27060307
ECLASS-7.0	27060307
ECLASS-8.0	27060307
ECLASS-9.0	27060307
ECLASS-10.1	27060307
ECLASS-11.1	27060307
ECLASS-12.0	27060307
ETIM-5.0	EC001855
customs tariff number	85444210
customs tariff number	85444210
EAN	4048879842372
EAN	4048879842372
Packaging unit	1
Packaging unit	1
Electrical data Supply	



Operating voltage DC max. 60 V Operating voltage DC max. (UL-listed) 25 V 1,5 A Current operating per contact max. Industrial communication CAT6A Transfer parameters 10 GBit/s Data transmission rate max. **Diagnostics** Status indication LED no Device protection | Electrical Degree of protection (EN IEC 60529) IP20 Pollution Degree 3 Rated surge voltage 1 kV Material group (IEC 60664-1) Mechanical data Contour for corrugated hose without Mechanical data | Material data Material housing **PUR** Locking material PΑ Mechanical data | Mounting data Looking techniques Snap-in connector Environmental characteristics | Climatic Operating temperature min. -25 °C Operating temperature max. 85 °C Additional condition temperature range depending on cable quality Important installation notes Note on strain relief Protect the connectors by suitable measures from mechanical loads, e.g. by the usage of cable ties. Attention: Observe the permissible bending radii when laying cables, as the IP protection class can be Note on bending radius endangered by excessive bending forces. Installation | Cable wire arrangement white, blue, white, orange, white, green, white, brown Cable identification 478 Jacket Color green Amount stranding 4 Stranding 2 wires twisted Amount stranding (type 2) Stranding (type 2) 4 Stranded joints twisted Cable shielding (type) copper braiding, bare wire arrangement white, blue, white, orange, white, green, white, brown Material jacket **FRNC** Outer-diameter (jacket) 6 mm Tolerance outer diameter (sheath) ±5% Material wire insulation FRNC Amount wires 8 Diameter of single wires 26 AWG Conductor crosssection (wire) 26 AWG Material conductor wire Stranded copper wire, bare Min. operating temperature (static) -20 °C Max. operating temperature (fixed) 60 °C Operating temperature min. (dynamic) 0 °C Operating temperature max. (dynamic) 50 °C Flame resistance IEC 60332-2-2 | UL 1581 § 1090 | UL 1581 § 1100 FT2

The information in this Product-PDF has been compiled with the utmost care.

Liability for the correctness completeness and topicality of the information is restricted to gross negligence. Version: 2025-06-05



chemical resistance	Good, application-related testing
Gasoline resistance	Good, application-related testing
Oil resistance	DIN EN 60811-404 Good, application-related testing
Bending radius (dynamic)	5 x Outer diameter