

RJ45 male 0° / RJ45 male 45° left shielded

PUR 1x4xAWG22 shielded gn UL/CSA+drag ch. 65m

Art.No.: 7000-74361-7966500

Weight: 4.117 Country of origin: DE

Model designation: MSRAL0-RF-8p4c796 65.0

Product fulfills requirements according to UN/ECE R118

Ethernet CAT5

Male straight - male 45° left

RJ45 - RJ45, 4-pole

shielded

Further cable lengths on request.

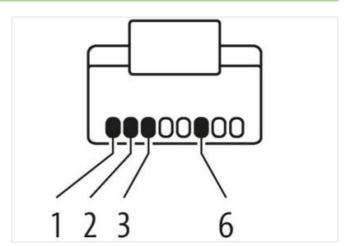
Plastic housings with good resistance against chemicals and oils.

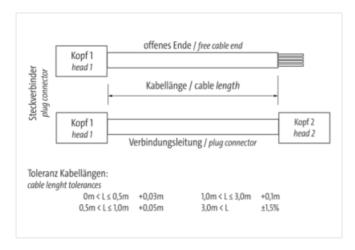
The resistance to aggressive media should be individually tested for your application. Further details on request.

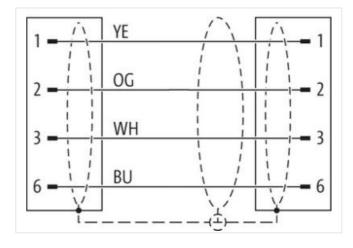
Link to Product

Illustration



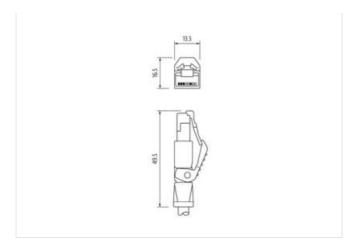


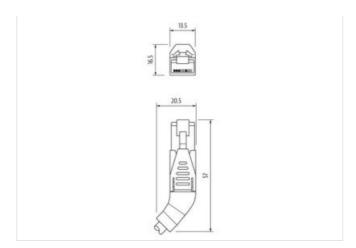






stay connected





Product may differ from Image















Cable length	65 m
Side 1	
Mounting method	pluggable
Family construction form	RJ45
Gender	male
Cable outlet	straight
Material	PUR
No. of poles	4
Degree of protection (EN IEC 60529)	IP20
Side 2	
Mounting method	pluggable
Family construction form	RJ45
Gender	male
Cable outlet	angled
Material	PUR
No. of poles	4
Degree of protection (EN IEC 60529)	IP20
Commercial data	
ECLASS-6.0	27061801
ECLASS-6.1	27060307
ECLASS-7.0	27060307
ECLASS-8.0	27060307
ECLASS-9.0	27060307
ECLASS-10.1	27060307
ECLASS-11.1	27060307
ECLASS-12.0	27060307
ETIM-5.0	EC002599
customs tariff number	85444210
customs tariff number	85444210
EAN	4048879531788
EAN	4048879531788
Packaging unit	1



stay connected

Packaging unit	1
Electrical data Supply	
	COV
Operating voltage DC max. Current operating per contact max.	60 V 1,5 A
	1,5 A
Industrial communication	
Transfer parameters	CAT5, Class D (ISO/IEC 11801:2002), (EN 50173-1)
Data transmission rate max.	100 MBit/s
Industrial communication Ethernet fun	ctionality
duplex	Full duplex
Device protection Electrical	
Additional condition protection degree	inserted, screwed
Pollution Degree	3
Rated surge voltage	1 kV
Material group (IEC 60664-1)	T. Comments of the comment of the co
Mechanical data	
Contour for corrugated hose	without
-	without
Mechanical data Material data	
Locking material	PA
Environmental characteristics Climatic	
Operating temperature min.	-25 °C
Operating temperature max.	85 °C
Additional condition temperature range	depending on cable quality
Important installation notes	
Note on strain relief	Protect the connectors by suitable measures from mechanical loads, e.g. by the usage of cable ties.
Note on bending radius	Attention: Observe the permissible bending radii when laying cables, as the IP protection class can be endangered by excessive bending forces.
Conformity	
Droduct standard	according to IEC 60603-7 (RJ45)
Product standard	according to 120 00003-7 (11043)
Installation Cable	according to the doods-7 (11043)
Installation Cable	
Installation Cable wire arrangement	white, yellow, blue, orange
Installation Cable	white, yellow, blue, orange 796
Installation Cable wire arrangement Cable identification	white, yellow, blue, orange
Installation Cable wire arrangement Cable identification Jacket Color	white, yellow, blue, orange 796 green
Installation Cable wire arrangement Cable identification Jacket Color Type of Certificate	white, yellow, blue, orange 796 green cURus
Installation Cable wire arrangement Cable identification Jacket Color Type of Certificate Amount stranding	white, yellow, blue, orange 796 green cURus
Installation Cable wire arrangement Cable identification Jacket Color Type of Certificate Amount stranding Stranding	white, yellow, blue, orange 796 green cURus 1 4 wires around Core filler twisted
Installation Cable wire arrangement Cable identification Jacket Color Type of Certificate Amount stranding Stranding Cable shielding (type)	white, yellow, blue, orange 796 green cURus 1 4 wires around Core filler twisted copper braid, tinned
Installation Cable wire arrangement Cable identification Jacket Color Type of Certificate Amount stranding Stranding Cable shielding (type) Cable shielding (coverage)	white, yellow, blue, orange 796 green cURus 1 4 wires around Core filler twisted copper braid, tinned 85 %
Installation Cable wire arrangement Cable identification Jacket Color Type of Certificate Amount stranding Stranding Cable shielding (type) Cable shielding (coverage) Banding	white, yellow, blue, orange 796 green cURus 1 4 wires around Core filler twisted copper braid, tinned 85 % Fleece, Foil
Installation Cable wire arrangement Cable identification Jacket Color Type of Certificate Amount stranding Stranding Cable shielding (type) Cable shielding (coverage) Banding Filler	white, yellow, blue, orange 796 green cURus 1 4 wires around Core filler twisted copper braid, tinned 85 % Fleece, Foil yes
Installation Cable wire arrangement Cable identification Jacket Color Type of Certificate Amount stranding Stranding Cable shielding (type) Cable shielding (coverage) Banding Filler wire arrangement	white, yellow, blue, orange 796 green cURus 1 4 wires around Core filler twisted copper braid, tinned 85 % Fleece, Foil yes white, yellow, blue, orange
Installation Cable wire arrangement Cable identification Jacket Color Type of Certificate Amount stranding Stranding Cable shielding (type) Cable shielding (coverage) Banding Filler wire arrangement Cable weigth	white, yellow, blue, orange 796 green cURus 1 4 wires around Core filler twisted copper braid, tinned 85 % Fleece, Foil yes white, yellow, blue, orange 69,3 g/m
Installation Cable wire arrangement Cable identification Jacket Color Type of Certificate Amount stranding Stranding Cable shielding (type) Cable shielding (coverage) Banding Filler wire arrangement Cable weigth Material jacket Shore hardness jacket Freedom from ingredients (jacket)	white, yellow, blue, orange 796 green cURus 1 4 wires around Core filler twisted copper braid, tinned 85 % Fleece, Foil yes white, yellow, blue, orange 69,3 g/m PUR
Installation Cable wire arrangement Cable identification Jacket Color Type of Certificate Amount stranding Stranding Cable shielding (type) Cable shielding (coverage) Banding Filler wire arrangement Cable weigth Material jacket Shore hardness jacket Freedom from ingredients (jacket) Outer-diameter (jacket)	white, yellow, blue, orange 796 green cURus 1 4 wires around Core filler twisted copper braid, tinned 85 % Fleece, Foil yes white, yellow, blue, orange 69,3 g/m PUR 89 Shore A lead-free, cadmium-free, CFC-free, halogen-free, silicone-free 6,7 mm
Installation Cable wire arrangement Cable identification Jacket Color Type of Certificate Amount stranding Stranding Cable shielding (type) Cable shielding (coverage) Banding Filler wire arrangement Cable weigth Material jacket Shore hardness jacket Freedom from ingredients (jacket) Outer-diameter (jacket) Tolerance outer diameter (sheath)	white, yellow, blue, orange 796 green cURus 1 4 wires around Core filler twisted copper braid, tinned 85 % Fleece, Foil yes white, yellow, blue, orange 69,3 g/m PUR 89 Shore A lead-free, cadmium-free, CFC-free, halogen-free, silicone-free 6,7 mm ± 5 %
wire arrangement Cable identification Jacket Color Type of Certificate Amount stranding Stranding Cable shielding (type) Cable shielding (coverage) Banding Filler wire arrangement Cable weigth Material jacket Shore hardness jacket Freedom from ingredients (jacket) Outer-diameter (jacket) Tolerance outer diameter (sheath) Material inner jacket	white, yellow, blue, orange 796 green cURus 1 4 wires around Core filler twisted copper braid, tinned 85 % Fleece, Foil yes white, yellow, blue, orange 69,3 g/m PUR 89 Shore A lead-free, cadmium-free, CFC-free, halogen-free, silicone-free 6,7 mm
Installation Cable wire arrangement Cable identification Jacket Color Type of Certificate Amount stranding Stranding Cable shielding (type) Cable shielding (coverage) Banding Filler wire arrangement Cable weigth Material jacket Shore hardness jacket Freedom from ingredients (jacket) Outer-diameter (jacket) Tolerance outer diameter (sheath) Material inner jacket Color (inner jacket)	white, yellow, blue, orange 796 green cURus 1 4 wires around Core filler twisted copper braid, tinned 85 % Fleece, Foil yes white, yellow, blue, orange 69,3 g/m PUR 89 Shore A lead-free, cadmium-free, CFC-free, halogen-free, silicone-free 6,7 mm ± 5 % FRNC natural
Installation Cable wire arrangement Cable identification Jacket Color Type of Certificate Amount stranding Stranding Cable shielding (type) Cable shielding (coverage) Banding Filler wire arrangement Cable weigth Material jacket Shore hardness jacket Freedom from ingredients (jacket) Outer-diameter (jacket) Tolerance outer diameter (sheath) Material inner jacket Color (inner jacket) Material wire insulation	white, yellow, blue, orange 796 green cURus 1 4 wires around Core filler twisted copper braid, tinned 85 % Fleece, Foil yes white, yellow, blue, orange 69,3 g/m PUR 89 Shore A lead-free, cadmium-free, CFC-free, halogen-free, silicone-free 6,7 mm ± 5 % FRNC natural PE
Installation Cable wire arrangement Cable identification Jacket Color Type of Certificate Amount stranding Stranding Cable shielding (type) Cable shielding (coverage) Banding Filler wire arrangement Cable weigth Material jacket Shore hardness jacket Freedom from ingredients (jacket) Outer-diameter (jacket) Tolerance outer diameter (sheath) Material inner jacket Color (inner jacket)	white, yellow, blue, orange 796 green cURus 1 4 wires around Core filler twisted copper braid, tinned 85 % Fleece, Foil yes white, yellow, blue, orange 69,3 g/m PUR 89 Shore A lead-free, cadmium-free, CFC-free, halogen-free, silicone-free 6,7 mm ± 5 % FRNC natural

The information in this Product-PDF has been compiled with the utmost care. Liability for the correctness completeness and topicality of the information is restricted to gross negligence. Version: 2025-06-05



Outer diameter tolerance core insulation	±5%
Shore hardness wire insulation	65 Shore D
Ingredient freeness wire insulation	lead-free, CFC-free, halogen-free
Amount strands (wire)	7
Diameter of single wires	22 AWG
Conductor crosssection (wire)	22 AWG
Material conductor wire	Stranded copper wire, bare
Nominal voltage AC max.	300 V
Current load capacity (standard)	to DIN VDE 0298-4
Current load capacity min. wire	4,8 A
Characteristic impedance	100 Ω ± 15 % @ 100 MHz
Electrical resistance line constant wire	55 Ω/km @ 20 °C
AC withstand voltage (wire - wire)	2 kV @ 60 s
Electrical capacity line constant (wire - wire)	50000 pF/km
Power frequency withstand voltage (wire - jacket)	2 kV @ 60 s
AC withstand voltage (wire - shield)	2 kV @ 60 s
Isolation resistance	5000 MΩ × km
Min. operating temperature (static)	-40 °C
Max. operating temperature (fixed)	80 °C
Operating temperature min. (dynamic)	-30 °C
Operating temperature max. (dynamic)	70 °C
Flame resistance	IEC 60332-2-2 UL 1581 § 1090 UL 1581 § 1100 FT2
chemical resistance	Good, application-related testing
Gasoline resistance	Good, application-related testing
Oil resistance	DIN EN 60811-404 Good, application-related testing
Bending radius (fixed)	5 x Outer diameter
Bending radius (dynamic)	12 x Outer diameter
No. of bending cycles (C-track)	3 Mio. @ 25 °C
Traversing distance (C-track)	5 m @ 25 °C
Travel speed (C-track)	3,3 m/s @ 25 °C
No. of torsion cycles	1 Mio. 25 °C
Torsion stress	± 180 °/m