

## RJ45 male 0° / RJ45 male 0° shielded

PUR 1x4xAWG22 shielded gn UL/CSA+drag ch. 1.45m

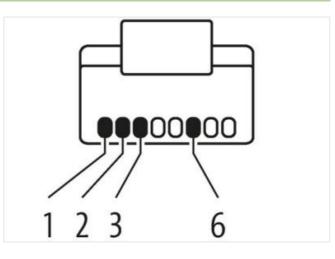
Art.No.: 7000-74301-7960145 Weight: 0.127 Country of origin: DE Model designation: MSRAL0-RA-8P4C796\_1.45

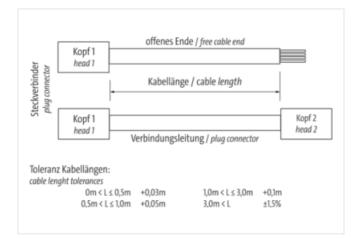
Product fulfills requirements according to UN/ECE R118 Ethernet CAT5 Male straight – male straight RJ45 – RJ45, 4-pole shielded Further cable lengths on request. Plastic housings with good resistance against chemicals and oils. The resistance to aggressive media should be individually tested for your application. Further details on request.

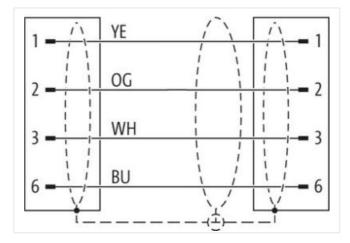
## Link to Product

Illustration



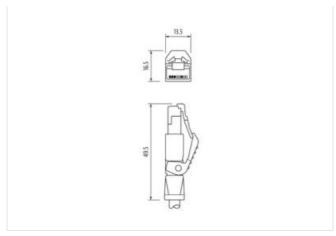






The information in this Product-PDF has been compiled with the utmost care. Liability for the correctness completeness and topicality of the information is restricted to gross negligence. Version: 2025-06-05





Product may differ from Image



Cable length	1,45 m
Side 1	
Mounting method	pluggable
Family construction form	RJ45
Gender	male
Cable outlet	straight
Material	PUR
No. of poles	4
Degree of protection (EN IEC 60529)	IP20
Side 2	
Mounting method	pluggable
Family construction form	RJ45
Gender	male
Cable outlet	straight
Material	PUR
No. of poles	4
Degree of protection (EN IEC 60529)	IP20
Commercial data	
ECLASS-6.0	27061801
ECLASS-6.1	27060307
ECLASS-7.0	27060307
ECLASS-8.0	27060307
ECLASS-9.0	27060307
ECLASS-10.1	27060307
ECLASS-11.1	27060307
ECLASS-12.0	27060307
ETIM-5.0	EC002599
customs tariff number	85444210
customs tariff number	85444210
EAN	4048879524513
EAN	4048879524513
Packaging unit	1

The information in this Product-PDF has been compiled with the utmost care. Liability for the correctness completeness and topicality of the information is restricted to gross negligence. Version: 2025-06-05



Poekoging unit	1	
Packaging unit	1	
Electrical data   Supply		
Operating voltage DC max.	60 V	
Current operating per contact max.	1,5 A	
Industrial communication		
Transfer parameters	CAT5, Class D (ISO/IEC 11801:2002), (EN 50173-1)	
Data transmission rate max.	100 MBit/s	
Industrial communication   Ethernet functionality		
duplex	Full duplex	
Device protection   Electrical		
Pollution Degree	3	
Rated surge voltage	1 kV	
Material group (IEC 60664-1)	1	
Mechanical data		
Contour for corrugated hose	without	
Ŭ		
Mechanical data   Material data		
Locking material	РА	
Environmental characteristics   Climatic		
Operating temperature min.	-25 °C	
Operating temperature max.	85 °C	
Additional condition temperature range	depending on cable quality	
Important installation notes		
Note on strain relief	Protect the connectors by suitable measures from mechanical loads, e.g. by the usage of cable ties.	
Note on bending radius	Attention: Observe the permissible bending radii when laying cables, as the IP protection class can be endangered by excessive bending forces.	
Conformity		
Product standard	according to IEC 60603-7 (RJ45)	
Installation   Cable		
wire arrangement	white, yellow, blue, orange	
Cable identification	796	
Jacket Color	green	
Type of Certificate	cURus	
Amount stranding	1	
Stranding	4 wires around Core filler twisted	
Cable shielding (type)	copper braid, tinned	
Cable shielding (coverage)	85 %	
Banding	Fleece, Foil	
Filler	yes	
wire arrangement	white, yellow, blue, orange	
wire arrangement Cable weigth	69,3 g/m	
Cable weigth Material jacket	69,3 g/m PUR	
Cable weigth Material jacket Shore hardness jacket	69,3 g/m PUR 89 Shore A	
Cable weigth Material jacket Shore hardness jacket Freedom from ingredients (jacket)	69,3 g/m PUR 89 Shore A lead-free, cadmium-free, CFC-free, halogen-free, silicone-free	
Cable weigth Material jacket Shore hardness jacket Freedom from ingredients (jacket) Outer-diameter (jacket)	69,3 g/m         PUR         89 Shore A         lead-free, cadmium-free, CFC-free, halogen-free, silicone-free         6,7 mm	
Cable weigth Material jacket Shore hardness jacket Freedom from ingredients (jacket) Outer-diameter (jacket) Tolerance outer diameter (sheath)	69,3 g/m         PUR         89 Shore A         lead-free, cadmium-free, CFC-free, halogen-free, silicone-free         6,7 mm         ± 5 %	
Cable weigth Material jacket Shore hardness jacket Freedom from ingredients (jacket) Outer-diameter (jacket) Tolerance outer diameter (sheath) Material inner jacket	69,3 g/m         PUR         89 Shore A         lead-free, cadmium-free, CFC-free, halogen-free, silicone-free         6,7 mm         ± 5 %         FRNC	
Cable weigth Material jacket Shore hardness jacket Freedom from ingredients (jacket) Outer-diameter (jacket) Tolerance outer diameter (sheath) Material inner jacket Color (inner jacket)	69,3 g/m         PUR         89 Shore A         lead-free, cadmium-free, CFC-free, halogen-free, silicone-free         6,7 mm         ± 5 %         FRNC         natural	
Cable weigth Material jacket Shore hardness jacket Freedom from ingredients (jacket) Outer-diameter (jacket) Tolerance outer diameter (sheath) Material inner jacket Color (inner jacket) Material wire insulation	69,3 g/m         PUR         89 Shore A         lead-free, cadmium-free, CFC-free, halogen-free, silicone-free         6,7 mm         ± 5 %         FRNC         natural         PE	
Cable weigth Material jacket Shore hardness jacket Freedom from ingredients (jacket) Outer-diameter (jacket) Tolerance outer diameter (sheath) Material inner jacket Color (inner jacket)	69,3 g/m         PUR         89 Shore A         lead-free, cadmium-free, CFC-free, halogen-free, silicone-free         6,7 mm         ± 5 %         FRNC         natural	

The information in this Product-PDF has been compiled with the utmost care. Liability for the correctness completeness and topicality of the information is restricted to gross negligence. Version: 2025-06-05



Outer diameter tolerance core insulation	± 5 %
Shore hardness wire insulation	65 Shore D
Ingredient freeness wire insulation	lead-free, CFC-free, halogen-free
Amount strands (wire)	7
Diameter of single wires	22 AWG
Conductor crosssection (wire)	22 AWG
Material conductor wire	Stranded copper wire, bare
Nominal voltage AC max.	300 V
Current load capacity (standard)	to DIN VDE 0298-4
Current load capacity min. wire	4,8 A
Characteristic impedance	100 Ω ± 15 % @ 100 MHz
Electrical resistance line constant wire	55 Ω/km @ 20 °C
AC withstand voltage (wire - wire)	2 kV @ 60 s
Electrical capacity line constant (wire - wire)	50000 pF/km
Power frequency withstand voltage (wire - jacket)	2 kV @ 60 s
AC withstand voltage (wire - shield)	2 kV @ 60 s
Isolation resistance	5000 MΩ × km
Min. operating temperature (static)	-40 °C
Max. operating temperature (fixed)	℃ 08
Operating temperature min. (dynamic)	-30 °C
Operating temperature max. (dynamic)	70 °C
Flame resistance	IEC 60332-2-2   UL 1581 § 1090   UL 1581 § 1100 FT2
chemical resistance	Good, application-related testing
Gasoline resistance	Good, application-related testing
Oil resistance	DIN EN 60811-404   Good, application-related testing
Bending radius (fixed)	5 x Outer diameter
Bending radius (dynamic)	12 x Outer diameter
No. of bending cycles (C-track)	3 Mio. @ 25 °C
Traversing distance (C-track)	5 m @ 25 °C
Travel speed (C-track)	3,3 m/s @ 25 °C
No. of torsion cycles	1 Mio. 25 °C
Torsion stress	± 180 °/m

The information in this Product-PDF has been compiled with the utmost care. Liability for the correctness completeness and topicality of the information is restricted to gross negligence. Version: 2025-06-05