

RJ45 male 0° / RJ45 male 0° shielded


PUR 1x4xAWG22 shielded gn UL/CSA 4m

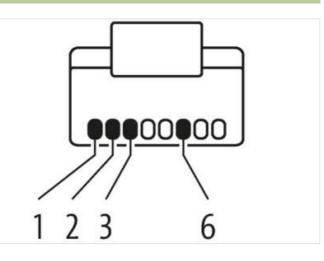
Art.No.: 7000-74301-7940400 Weight: 0.298 Country of origin: DE Model designation: MSRAL0-RA-8P4C794 4.0

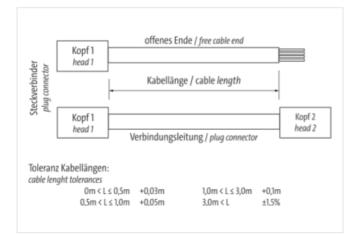
Ethernet CAT5 Male straight – male straight RJ45 – RJ45, 4-pole shielded Further cable lengths on request. Plastic housings with good resistance against chemicals and oils. The resistance to aggressive media should be individually tested for your application. Further details on request.

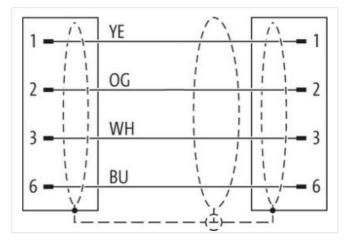
Link to Product

Illustration



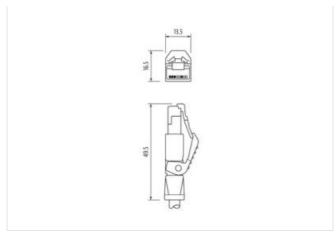






The information in this Product-PDF has been compiled with the utmost care. Liability for the correctness completeness and topicality of the information is restricted to gross negligence. Version: 2025-06-05





Product may differ from Image



| Cable length | 4 m |
|-------------------------------------|---------------|
| Side 1 | |
| Mounting method | pluggable |
| Family construction form | RJ45 |
| Gender | male |
| Cable outlet | straight |
| Material | PUR |
| No. of poles | 4 |
| Degree of protection (EN IEC 60529) | IP20 |
| Side 2 | |
| Mounting method | pluggable |
| Family construction form | RJ45 |
| Gender | male |
| Cable outlet | straight |
| Material | PUR |
| No. of poles | 4 |
| Degree of protection (EN IEC 60529) | IP20 |
| Commercial data | |
| ECLASS-6.0 | 27061801 |
| ECLASS-6.1 | 27060307 |
| ECLASS-7.0 | 27060307 |
| ECLASS-8.0 | 27060307 |
| ECLASS-9.0 | 27060307 |
| ECLASS-10.1 | 27060307 |
| ECLASS-11.1 | 27060307 |
| ECLASS-12.0 | 27060307 |
| ETIM-5.0 | EC002599 |
| customs tariff number | 85444210 |
| customs tariff number | 85444210 |
| EAN | 4048879603195 |
| EAN | 4048879603195 |
| Packaging unit | 1 |

The information in this Product-PDF has been compiled with the utmost care. Liability for the correctness completeness and topicality of the information is restricted to gross negligence. Version: 2025-06-05



| Packaging unit | 1 | |
|---|--|--|
| | | |
| Electrical data Supply | | |
| Operating voltage DC max. | 60 V | |
| Current operating per contact max. | 1,5 A | |
| Industrial communication | | |
| Transfer parameters | CAT5, Class D (ISO/IEC 11801:2002), (EN 50173-1) | |
| Data transmission rate max. | 100 MBit/s | |
| Industrial communication Ethernet functionality | | |
| duplex | Full duplex | |
| Device protection Electrical | | |
| Pollution Degree | 3 | |
| Rated surge voltage | 1 kV | |
| Material group (IEC 60664-1) | | |
| Mechanical data | | |
| | | |
| Contour for corrugated hose | without | |
| Mechanical data Material data | | |
| Locking material | PA | |
| Environmental characteristics Climatic | | |
| Operating temperature min. | -25 °C | |
| Operating temperature max. | 85 °C | |
| Additional condition temperature range | depending on cable quality | |
| Important installation notes | | |
| Note on strain relief | Protect the connectors by suitable measures from mechanical loads, e.g. by the usage of cable ties. | |
| | Attention: Observe the permissible bending radii when laying cables, as the IP protection class can be | |
| Note on bending radius | endangered by excessive bending forces. | |
| Conformity | | |
| Product standard | according to IEC 60603-7 (RJ45) | |
| Installation Cable | | |
| wire arrangement | white, yellow, blue, orange | |
| Cable identification | 794 | |
| Jacket Color | green | |
| Type of Certificate | cURus | |
| Amount stranding | 1 | |
| Stranding | 4 wires around Filler twisted | |
| Cable shielding (type) | copper braid, tinned | |
| Cable shielding (coverage) | 85 % | |
| Banding | Fleece, Foil | |
| Filler | yes | |
| wire arrangement | white, yellow, blue, orange | |
| Cable weigth | 75,87 g/m | |
| Material jacket | PUR | |
| Shore hardness jacket | 89 Shore A | |
| Freedom from ingredients (jacket) | lead-free, cadmium-free, CFC-free, halogen-free, silicone-free | |
| Outer-diameter (jacket) | 6,7 mm | |
| Tolerance outer diameter (sheath) | ± 5 % | |
| Material inner jacket | FRNC | |
| Color (inner jacket) | white | |
| Material wire insulation | PE | |
| | | |
| Amount wires Outer diameter insulation | 4 1,55 mm | |

The information in this Product-PDF has been compiled with the utmost care. Liability for the correctness completeness and topicality of the information is restricted to gross negligence. Version: 2025-06-05



| Outer diameter tolerance core insulation | ± 5 % |
|---|--|
| Shore hardness wire insulation | 65 Shore D |
| Ingredient freeness wire insulation | lead-free, CFC-free, halogen-free |
| Amount strands (wire) | 7 |
| Diameter of single wires | 22 AWG |
| Conductor crosssection (wire) | 22 AWG |
| Material conductor wire | Stranded copper wire, bare |
| Nominal voltage AC max. | 300 V |
| Current load capacity (standard) | to DIN VDE 0298-4 |
| Current load capacity min. wire | 4,8 A |
| Characteristic impedance | 100 $\Omega \pm 15$ % |
| Electrical resistance line constant wire | 55 Ω/km @ 20 °C |
| AC withstand voltage (wire - wire) | 2 kV @ 60 s |
| Electrical capacity line constant (wire - wire) | 52000 pF/km |
| Power frequency withstand voltage (wire - jacket) | 2 kV @ 60 s |
| AC withstand voltage (wire - shield) | 2 kV @ 60 s |
| Min. operating temperature (static) | -40 °C |
| Max. operating temperature (fixed) | 0° ℃ |
| Operating temperature min. (dynamic) | -30 °C |
| Operating temperature max. (dynamic) | 70 °C |
| Flame resistance | UL 1581 § 1090 IEC 60332-2-2 UL 1581 § 1100 FT2 |
| chemical resistance | Good, application-related testing |
| Gasoline resistance | Good, application-related testing |
| Oil resistance | Good, application-related testing DIN EN 60811-404 |
| Bending radius (fixed) | 6 x Outer diameter |
| Bending radius (dynamic) | 12 x Outer diameter |

The information in this Product-PDF has been compiled with the utmost care. Liability for the correctness completeness and topicality of the information is restricted to gross negligence. Version: 2025-06-05