DIN60W48

48V/60W Din Rail Power Supply



■ Features:

- Constant voltage design
- European AC input range
- Protections: Short circuit / Overload / Over voltage / Over temperature
 - Cooling by free air convection
 - Isolation class II
 - Can be installed on DIN Rail TS-35/7 or 15
 - MTBF 200.000 h



ELECTRICAL SPECIFICATION



MODEL	DIN60W48	
OUTPUT		
Rated Voltage	48V	
Rated Current	1.25A	
Current Range	0 ÷ 1.25A	
Rated Power	60W	
No Output Voltage (max)	52V	
Voltage Adjustment Range [6]	41-55V	
Line Regulation	± 1%	
Load Regulation	± 2%	
Tolerance [3]	± 5%	
Ripple & Noise (max.) [2]	300mV _{P-P}	
Setup, RiseTime [4]	max. 460ms, max. 30ms / 230VAC at full load	
Hold up Time (typ.)	110ms at full load and 230VAC nominal line	

INPUT						
Voltage Range	180 ÷ 264VAC					
Frequency Range	47 ÷ 63Hz					
Inrush current (max.)	40A at 230VAC cold start at 25°C					
Efficiency (typ.)	>80.18% - Average (25%+50%+75%+100%) /4					
AC Current (typ.)	0.7A / 230VAC					
Leakage current	<1.5mA at 50/60Hz 240VAC INPUT					
Max. No. Of PSU on Circuit	B10	B16	C10	C16	D10	D16
Breaker	8	13	8	13	17	27
No load Power Consumption (max.)	<0.5W					

1

DIN60W48



48V/60W Din Rail Power Supply

PROTECTIONS	
Over Current	Range 120 ÷ 200%
	Type: hiccup mode. Recovers automatically after fault condition is removed.
Short Circuit	Type: hiccup mode. Recovers automatically after fault condition is removed.
Over Valtage	72V
Over Voltage	Type: hiccup mode. Recovers automatically after fault condition is removed.
OverTemperature	Range: NTC detect
	Type: shut down output voltage. Re-power on to recovery.

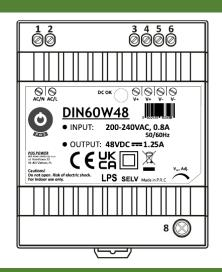
WORKING ENVIRONMENT	
Working Temperature	-20°C \div +50°C, ambient derate each output at 4.0% per degree from 50°C to 60°C
Operating humidity	5 ÷ 95% RH non-condensing
Storage Temperature and Humidity	-40°C ÷ +85°C, 5 ÷ 95% RH (non-condensing)

SAFETY and EMC REGULATIONS	
Safety Standards	Compliance to EN 62368-1
Withstand Voltage	IN/OUT: 3kVAC, IN/GND: 2kVAC, OUT/GND: 0.5kVAC
EMC Emission	Compliance to EN55032
EMC Immunity	Compliance to EN55035
Harmonic Current	Compliance to EN61000-3-2; EN61000-3-3

OTHERS	
Dimensions	78 x 93 x 56mm (L x W x H)
Weight and Packing	241g; 50pcs. /box; weight box and dimensions: 13kg; 45.6 x 22 x 34 cm
MEGUANUGAL CREGIEIGATION	

MECHANICAL SPECIFICATION

PIN ASSIGNMENT	
NO.	Assignment
1	Input: AC/N
2	Input: AC/L
3,4	Output: Uоит +
5,6	Output: Uoυт -
7	LED indication for power on
8	Uоит adjustment

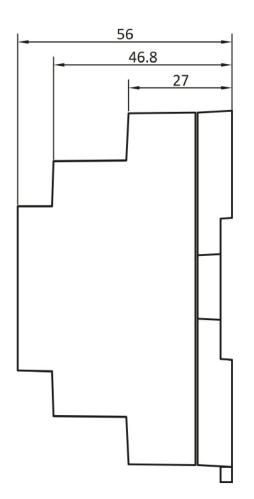


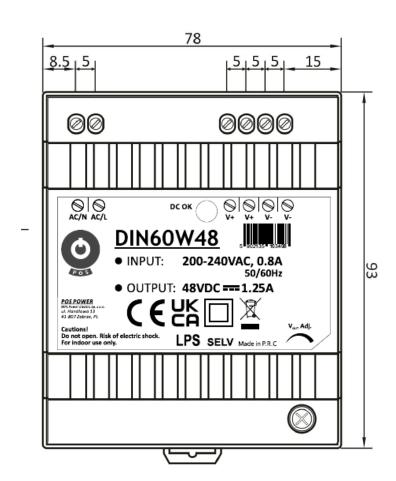
DIN60W48

48V/60W Din Rail Power Supply



MECHANICAL SPECIFICATION:





- 1. All parameters NOT specially mentioned are measured at 230VAC input, rated load and 25°C of ambient temperature.
- 2. Ripple & noise are measured at 20MHz of bandwidth by using a 12" twisted pair-wire terminated with a 0.1μF i 47μF parallel capacitor.
- 3. Tolerance includes set up tolerance, line regulation and load regulation.
- 4. Setup and rise time is measured from 0 to 90% rated output voltage.
- 5. Power supply is considered as component not indented to apply by end-user. Power supply meets safety and EMC standards however the final equipment with power supply must be re-quality to comply with EMC Directives.
- 6. By built-in potentiometer.