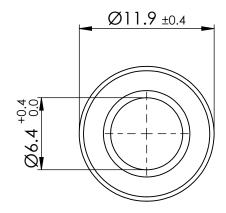
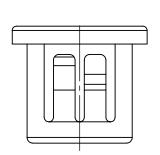
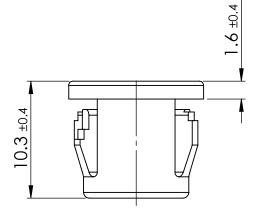
HOLE SIZE	MAX. PANEL THICK.
Ø9.5	3.2

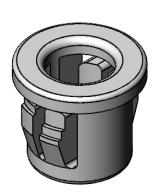








MATERIAL: HEAT STABILIZED NYLON 6





© 2013 Essentra Components. All rights reserved. Registered in England, Company No. 547495.

Registered Office: Essentra plc

Langford Locks, Kidlington, Oxford, OX5 1HX

Condition of Sale can be found on our website: essentra.com.

Essentra Components does not warrant that the files will be error free and may create new versions ("Upgrades") at any time, which may correct such errors. Essentra Components has no obligation to notify you of such upgrades. Any upgraded file will be published to the website, when it becomes available.

You are not permitted to load any of the files on to a network server for the purposes of distribution to one or more other computer(s) on that network or to effect such distribution. Essentra Components shall not be liable for any loss or damage whatsoever or however caused, arising directly or indirectly from the use of the files.

UNCONTROLLED COPY

STATUS

TITLE:

APPROVED DRAWING

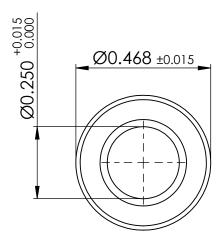
UNLESS OTHERWISE STATED

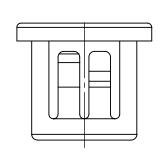
ALL DIMENSIONS IN MM			DO NOT SCALE			
LINEAR TOLERANCE				THIRD ANGLE PROJECTION		
<u>SIZE</u> 0-10 >10-30 >30-50	(0) ±0.5 ±0.5 ±0.5	(0.0) ±0.15 ±0.20 ±0.30	(0.00) ±0.10 ±0.15 ±0.20			
>50-50 >50-100 >100-200 >200-300 >300-500 >500	±0.5 ±0.8 ±1.5 ±2.0 ±3.0 ±5.0	±0.50 ±0.50 ±0.80 ±1.20 ±2.00 ±3.00	±0.20 ±0.25 ±0.40 ±0.80 ±1.00 ±1.50	ANGULAR TOLERANCE : UNSPECIFIED RADII 0.2 DRAFT ANGLE 0.5 DEGR DIMENSIONS IN BRACK! IN INCHES FOR REFERE	5mm EES ETS [] ARE	
CREATE DATE 14	4.11.2	2022		SEE NOTES	MATERIAL	
10362709			WHITE	COLOUR		
NUMBER 22MP03754W			-	FINISH		

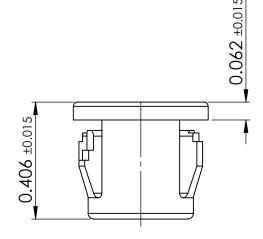
SNAP FIT BUSHINGS 6.3 MM

DWG. No. 10362709 | SCALE | SHEET | ISSUE | 3:1 | 1 of 2 | 1

HOLE SIZE	MAX. PANEL THICK.
Ø0.375	0.125










MATERIAL: HEAT STABILIZED NYLON 6





© 2013 Essentra Components. All rights reserved. Registered in England, Company No. 547495.

Registered Office: Essentra plc

Langford Locks, Kidlington, Oxford, OX5 1HX

Condition of Sale can be found on our website: essentra.com.

Essentra Components does not warrant that the files will be error free and may create new versions ("Upgrades") at any time, which may correct such errors. Essentra Components has no obligation to notify you of such upgrades. Any upgraded file will be published to the website, when it becomes available.

You are not permitted to load any of the files on to a network server for the purposes of distribution to one or more other computer(s) on that network or to effect such distribution.

Essentra Components shall not be liable for any loss or damage whatsoever or however caused, arising directly or indirectly from the use of the files.

UNCONTROLLED COPY

APPROVED DRAWING

UNLESS OTHERWISE STATED

					-	
	ALL DIMEN	DO NOT SCAL	E			
	LINEA	THIRD ANGLE PROJECTI	10			
	<u>SIZE</u> 0 - 0.394 >0.394 - 1.181	(0.00) ±0.020 ±0.020 ±0.020	(0.000) ±0.006 ±0.008 ±0.012	(0.0000) ±0.004 ±0.006 ±0.008	+	_
	>1.181 - 1.969 >1.969 - 3.937 >3.937 - 7.874 >7.874 - 11.811 >11.811 - 19.685 >19.685	±0.020 ±0.031 ±0.059 ±0.079 ±0.118 ±0.197	±0.020 ±0.031 ±0.047 ±0.079 ±0.118	±0.010 ±0.016 ±0.031 ±0.039 ±0.059	ANGULAR TOLERANCE ±0.5 DEGREES UNSPECIFIED RADII 0.010 i DRAFT ANGLE 0.5 DEGREES DIMENSIONS IN BRACKETS ARE IN INCHES FOR REFERENCE ONLY	5
	CREATE 14.11	.2022		SEE	NOTES	λIS
	ITEM CODE 1036	2709		WHI	TE	OUF

SNAP FIT BUSHINGS 6.3 MM

DWG. No. 10362709

10362709

22MP03754W

SCALE SHEET ISSUE 1:1 2 of 2