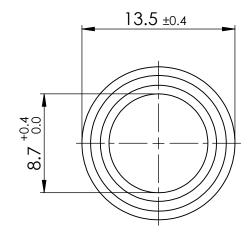
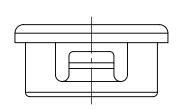
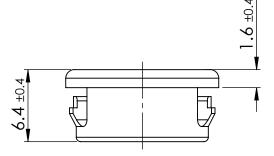
| HOLE SIZE | MAX. PANEL THICK. |
|-----------|-------------------|
| Ø11.9 | 1.6 |

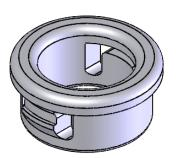








MATERIAL: HEAT STABILIZED NYLON 6





© 2013 Essentra Components. All rights reserved. Registered in England, Company No. 547495.

Registered Office: Essentra plc

Langford Locks, Kidlington, Oxford, OX5 1HX

Condition of Sale can be found on our website: essentra.com.

Essentra Components does not warrant that the files will be error free and may create new versions ("Upgrades") at any time, which may correct such errors. Essentra Components has no obligation to notify you of such upgrades. Any upgraded file will be published to the website, when it becomes available.

You are not permitted to load any of the files on to a network server for the purposes of distribution to one or more other computer(s) on that network or to effect such distribution. Essentra Components shall not be liable for any loss or damage whatsoever or however caused, arising directly or indirectly from the use of the files.

UNCONTROLLED COPY

STATUS

APPROVED DRAWING

UNLESS OTHERWISE STATED

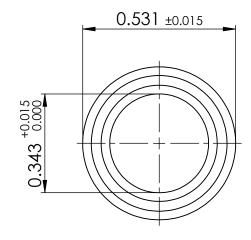
| ALL DIM | ALL DIMENSIONS IN MM | | | DO NOT SCALE | | |
|---|--|--|--|---|------------------------------------|--|
| LINEA | R TOL | ERANC | THIRD ANGLE PROJECTION | | | |
| <u>SIZE</u> 0-10 >10-30 >30-50 | (0) ±0.5 ±0.5 ±0.5 | (0.0) ±0.15 ±0.20 ±0.30 | (0.00) ±0.10 ±0.15 ±0.20 | | | |
| >50-100 >100-200 >200-300 >300-500 >500 | ±0.5 ±0.8 ±1.5 ±2.0 ±3.0 ±5.0 | ±0.50 ±0.50 ±0.80 ±1.20 ±2.00 ±3.00 | ±0.20 ±0.25 ±0.40 ±0.80 ±1.00 ±1.50 | ANGULAR TOLERANCE ± UNSPECIFIED RADII 0.25 DRAFT ANGLE 0.5 DEGRE DIMENSIONS IN BRACKE IN INCHES FOR REFEREN | imm EES TS[] ARE ICE ONLY | |
| CREATE 11.11.2022 | | | SEE NOTES | MATERIAL | | |
| 10362587 | | | WHITE | COLOUR | | |
| NUMBER 22MP01020W | | | - | FINISH | | |

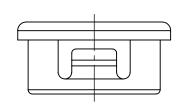
TITLE:

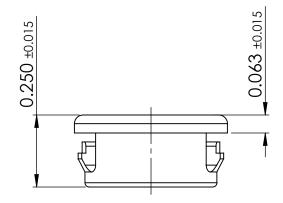
SNAP FIT BUSHINGS

| 1 1 1 7 7 11 11 | | | |
|-----------------|-------|--------|-------|
| DWG. No. | SCALE | SHEET | ISSUE |
| 10362587 | 3:1 | 1 of 2 | 1 |

| HOLE SIZE | MAX. PANEL THICK. |
|-----------|-------------------|
| Ø0.468 | 0.062 |

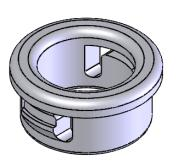








MATERIAL: HEAT STABILIZED NYLON 6





© 2013 Essentra Components. All rights reserved. Registered in England, Company No. 547495.

Registered Office: Essentra plc

Langford Locks, Kidlington, Oxford, OX5 1HX

Condition of Sale can be found on our website: essentra.com.

Essentra Components does not warrant that the files will be error free and may create new versions ("Upgrades") at any time, which may correct such errors. Essentra Components has no obligation to notify you of such upgrades. Any upgraded file will be published to the website, when it becomes available.

You are not permitted to load any of the files on to a network server for the purposes of distribution to one or more other computer(s) on that network or to effect such distribution. Essentra Components shall not be liable for any loss or damage whatsoever or however caused, arising directly or indirectly from the use of the files.

UNCONTROLLED COPY

STATUS

APPROVED DRAWING

UNLESS OTHERWISE STATED

| | UINLL | | | | |
|---|---------------------------------|--------|---------|------------------------|---|
| | all dimensions in inches | | | | DO NOT SCALE |
| | LINEAR TOLERANCE | | | THIRD ANGLE PROJECTION | |
| | SIZE | (0.00) | (0.000) | (0.0000) | |
| | 0 - 0.394 | ±0.020 | ±0.006 | ±0.004 | I (()) |
| | >0.394 - 1.181 | ±0.020 | ±0.008 | ±0.006 | |
| | >1.181 - 1.969 | ±0.020 | ±0.012 | ±0.008 | <u>'</u> |
| | >1.969 - 3.937 | ±0.031 | ±0.020 | ±0.010 | ANGULAR TOLERANCE |
| | >3.937 - 7.874 | ±0.059 | ±0.031 | ±0.016 | ±0.5 DEGREES UNSPECIFIED RADIT 0.010 inch |
| | >7.874 - 11.811 | ±0.079 | ±0.047 | ±0.031 | DRAFT ANGLE 0.5 DEGREES DIMENSIONS IN BRACKETS [] |
| | >11.811 - 19.685 | ±0.118 | ±0.079 | ±0.039 | ARE IN INCHES FOR |
| | >19.685 | ±0.197 | ±0.118 | ±0.059 | REFERENCE ONLY |
| 1 | CREATE DATE 1111 | | | | MATERIA |
| | 11.11 | .2022 | | SEE | NOTES |
| | ITEM CODE | | | | COLOUI |

TITLE:

SNAP FIT BUSHINGS 11.9 MM

DWG. No. SC

10362587

22MP01020W

WHITE