Radio-frequency probe


HFS-110 304 115 A 3002 A

Item HFS-110-0014

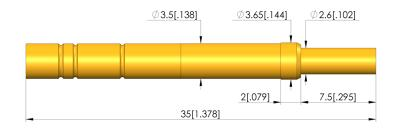


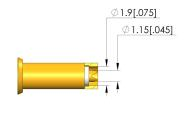


- Test probe for low frequency range or four-pole (kelvin) measurement
- For simple, price-sensitive applications
- Up to 700 mhz
- Interface plug: SE-110
- Receptacle: KS-110









General data

Product group: Dps dipole test probe Series: HFS-110 Sub-series: HFS-110 A connection for connector Grid: 4.5 mm [177 mil] DUT / contact: PCB coax, closed Installation type: Plug-in Floating mount: No Non-rotating: No Continuous plunger: No SE-110 cable-plug assembly for Interface of compatible assembly:

HFS-110

Compatible assembly interface gender : M signal conductor male / pin KS sub-series: KS-110, screw-in version Min. temperature: - $40 \,^{\circ}\text{C}$ [- $104 \,^{\circ}\text{F}$] Max. temperature: + $80 \,^{\circ}\text{C}$ [+ $176 \,^{\circ}\text{F}$] RoHS-compliant: RoHS-3;6c

Outer conductor data

Outer conductor tip style:

Outer conductor tip style diameter:

Spring force of entire outer conductor at working stroke:

Outer conductor working stroke:

Outer conductor maximum stroke:

S mm [.196 in]

Exchangeable outer conductor:

No

Outer conductor max. current load capacity:

3 flat

3 N [10.7 ozf]

4 mm [.157 in]

5 mm [.196 in]

8 No

3 A

Inner conductor data

Inner conductor tip style: 04 4-point crown 1.15 mm [.045 in] Inner conductor tip style diameter: Inner conductor tip style material: 3 CuBe Inner conductor tip style surface: A gold Number of inner conductors: 1 Exchangeable inner conductor: No Inner conductor working stroke: 4 mm [.157 in] Spring force of each inner conductor at working stroke: 1.5 N [5.39 ozf] Inner conductor maximum stroke: 5 mm [.196 in] Inner conductor max. current load capacity: 3 A

Radio-frequency probe HFS-110 304 115 A 3002 A

Item HFS-110-0014





Electrical data

Frequency range up to: Impedance: Dielectric strength:

Mechanical data

0.7 GHz Total spring force at working stroke: 50 Ohm Total length: 1.1 kV Barrel diameter: Installation height without receptacle:

4.5 N [16.1 ozf] 35 mm [1.37 in] 3.5 mm [.137 in] 9.5 mm [.374 in]

INGUN Prüfmittelbau GmbH

Max-Stromeyer-Straße 162 78467, Constance, Germany Phone +49 7531 8105-0 Customer hotline +49 7531 8105-888 Fax +49 7531 8105-65 info@ingun.com









Learn more about **Test probes**

