Spring-loaded test probe

GKS-113 287 400 N 1002 M

Item GKS-113-1109

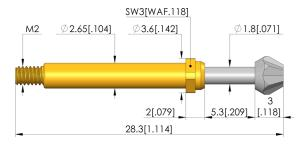


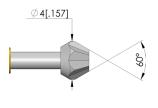


- Screw-in test probes for applications with possible vibrations or unwanted side and axial forces (migration of the test probe out of the receptacle is reliably prevented)
- The screw-in test probe is securely installed in the KS using a torque screwdriver and bit tool. The required screw-in torque is applied via a square post on the receptacle.
- Stainless steel versions for temperatures from -100 °C up to +200 °C available









General data

Product group: Screw-in test probe Sub-product group: Screw-in test probe Series: GKS-113 M screw-in Grid: 4.5 mm [177 mil] Contacting from: Via, Female connector Magnetic: Yes Installation type: Screw-in

Quick-exchange system: Yes Adjustable installation height: No Non-rotating: No Screw-in torque: 10 - 20 cNm [.885 - 1.77 lbf·in] Compatible receptacle(s): KS-113 M

- 40 °C [- 104 °F] Min. temperature: Max. temperature: + 80 °C [+ 176 °F] RoHS-compliant: RoHS-3;6a;6c

Electrical data

Current load capacity / rated current: 5 A Typical resistance (Ri): <30 mOhm

Mechanical data

Total length: 28.3 mm [1.11 in] Barrel diameter: 2.65 mm [.104 in] Maximum stroke: 5.3 mm [.208 in] Spring pre-load: 0.33 N [1.18 ozf] Collar height: Spring force at working stroke: 1 N [3.59 ozf] Recommended working stroke: 4 mm [.157 in]

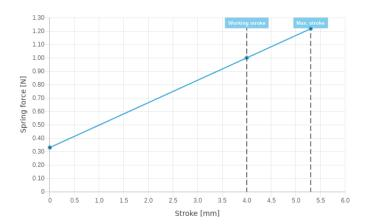
Tip style data

Tip style: 87 90° hexagonal pyramid with cutting edges, flat head Tip diameter: 4 mm [.157 in] N nickel Tip style surface: Tip style material: 2 steel

Spring-loaded test probe GKS-113 287 400 N 1002 M

Item GKS-113-1109





INGUN Prüfmittelbau GmbH

Max-Stromeyer-Straße 162 78467, Constance, Germany Phone +49 7531 8105-0 Customer hotline +49 7531 8105-888 Fax +49 7531 8105-65 info@ingun.com









Learn more about Screw-in test probe

