Spring-loaded test probe

GKS-113 201 180 R 2202 M

Item GKS-113-0390







- Screw-in test probes for applications with possible vibrations or unwanted side and axial forces (migration of the test probe out of the receptacle is reliably prevented)
- The screw-in test probe is securely installed in the KS using a torque screwdriver and bit tool. The required screw-in torque is applied via a square post on the receptacle.
- Stainless steel versions for temperatures from -100 °C up to +200 °C available









5 A

<30 mOhm

General data

Product group: Sub-product group: Series: Grid:

Contacting from: Magnetic: Installation type: Quick-exchange system: Adjustable installation height:

Non-rotating: Screw-in torque: Compatible receptacle(s):

Min. temperature: Max. temperature: RoHS-compliant:

Screw-in test probe Screw-in test probe GKS-113 M screw-in 4 mm [157 mil] Pad

Yes Screw-in Yes No

RoHS-3;6a;6c

KS-113 M - 40 °C [- 104 °F] + 80 °C [+ 176 °F]

10 - 20 cNm [.885 - 1.77 lbf·in]

Electrical data

Current load capacity / rated current: Typical resistance (Ri):

Mechanical data

Total length: 28.3 mm [1.11 in] Barrel diameter: 2.65 mm [.104 in] Maximum stroke: 5.3 mm [.208 in] Spring pre-load: 0.75 N [2.69 ozf] Collar height: Spring force at working stroke: 2.25 N [8.09 ozf] Recommended working stroke: 4 mm [.157 in]

Tip style data

Tip style: Tip diameter: Tip style surface: Tip style material:

01 30° needle tip, self-cleaning 1.8 mm [.070 in] R rhodium 2 steel

SCREW-IN TEST PROBE

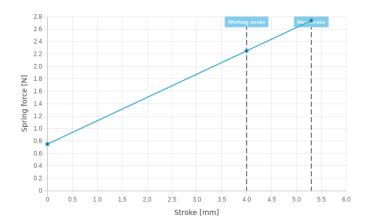
Spring-loaded test probe

GKS-113 201 180 R 2202 M

Item GKS-113-0390







INGUN Prüfmittelbau GmbH

Max-Stromeyer-Straße 162 78467, Constance, Germany Phone +49 7531 8105-0 Customer hotline +49 7531 8105-888 Fax +49 7531 8105-65 info@ingun.com









Learn more about Screw-in test probe

