Spring-loaded test probe

GKS-112 204 130 R 2210 M

Item GKS-112-2838

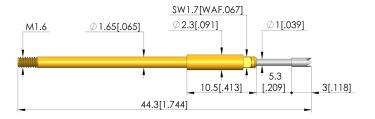




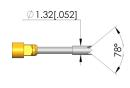
- Screw-in test probes for applications with possible vibrations or unwanted side and axial forces (migration of the test probe out of the receptacle is reliably prevented)
- The screw-in test probe is securely installed in the KS using a torque screwdriver and bit tool. The required screw-in torque is applied via a square post on the receptacle.
- Stainless steel versions for temperatures from -100 °C up to +200 °C available







RoHS-3;6a;6c



General data

RoHS-compliant:

Product group: Screw-in test probe Sub-product group: Screw-in test probe Series: GKS-112 M screw-in Grid: 2.54 mm [100 mil] Contacting from: Pad, pin, posts Magnetic: Yes Installation type: Screw-in Quick-exchange system: Yes Adjustable installation height: No

Non-rotating: No 3 - 5 cNm [.265 - .442 lbf·in] Screw-in torque: Compatible receptacle(s): KS-112 M - 40 °C [- 104 °F] Min. temperature: Max. temperature: + 80 °C [+ 176 °F] **Electrical data**

5 A Current load capacity / rated current: Typical resistance (Ri): <20 mOhm

Mechanical data

Total length: 44.3 mm [1.74 in] Barrel diameter: 1.65 mm [.064 in] Maximum stroke: 5.3 mm [.208 in] Spring pre-load: 0.65 N [2.33 ozf] Collar height: Spring force at working stroke: 2.25 N [8.09 ozf] Recommended working stroke: 4 mm [.157 in]

Tip style data

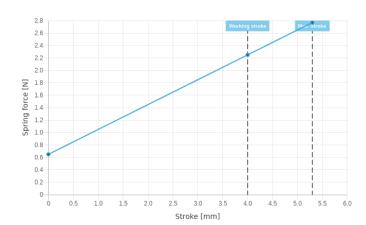
Tip style: 04 4-point crown 1.3 mm [.051 in] Tip diameter: R rhodium Tip style surface: Tip style material: 2 steel

Spring-loaded test probe

GKS-112 204 130 R 2210 M

Item GKS-112-2838





INGUN Prüfmittelbau GmbH

Max-Stromeyer-Straße 162 78467, Constance, Germany Phone +49 7531 8105-0 Customer hotline +49 7531 8105-888 Fax +49 7531 8105-65 info@ingun.com













Learn more about **ICT/FCT Test probes**



ingun.com