AZ733

DPST/DPDT MINIATURE POWER RELAY

FEATURES

- Dielectric strength 5000 VAC
- Epoxy sealed versions available
- Gold plated versions available
- 12 Amp switching capability
- Double pole contacts
- Isolation spacing greater than 8 mm
- UL, CUR file E44211
- TÜV certificate R50129285





Illustration similar

GENERAL DATA

CONTACTS

CONTACTO			
Arrangement	DPST (2 Form A) DPDT (2 Form C)		
Ratings (max.) switched power switched current switched voltage	(resistive load) 360 W or 3324 VA 12 A 250 VDC* or 400 VAC		
	* Note: If switching voltage is greater than 30 VDC, special precautions must be taken. Please contact the factory.		
Rated Loads UL/CUR TÜV	12 A at 277 VAC resistive, 85°C, 100k cycles (NO), 30k cycles (NC) [1][2] 10 A at 277 VAC cos φ 0.6, 40°C, 30k cycles (NO), 10k cycles (NC) [2] 12 A at 30 VDC resistive, 85°C, 10k cycles [1][2] 1/2 HP at 125 VAC, 40°C, 100k cycles (NO) [2] 1/3 HP at 125 VAC, 40°C, 100k cycles (NO) [2] 3/4 HP at 250 VAC, 40°C, 100k cycles (NO) [2] TV5 at 125 VAC, 40°C, 25k cycles (NO) [2] DPST (2 Form A) versions 12 A at 250 VAC resistive, 70°C, 10k cycles [1][2] 10 A at 250 VAC resistive, 70°C, 50k cycles [2] DPDT (2 Form C) versions 10 A at 250 VAC resistive, 70°C, 30k cycles [1]		
Contact materials	AgNi (silver nickel) [1] AgSnO ₂ (silver tin oxide) [2] gold plating available		
Initial resistance max. typ.	(1A / 24V, voltage drop method) 50 mΩ < 5 mΩ		

COIL				
Nominal coil DC voltages	see coil voltage specifications table			
Operative range	class 1 (80% to 110% of rated voltage)			
Dropout voltage	> 10% of nominal coil voltage			
Coil power at nominal voltage at pickup voltage	(typ. at 23°C) 530 mW (approx.) 340 mW (approx.)			
Temperature Rise	typ. 34 K (61°F) at nominal coil voltage			
Max. temperature	155°C (311°F), class F			

Life Expectancy (minimum operations) mechanical 1 x 10 1 x 10⁵ at 10 A 250 VAC resistive electrical Operate Time (at nominal coil voltage) max. 15 ms < 10 ms typ. **Release Time** (at nom. coil voltage, without coil suppression) max. 5 ms typ. < 4 ms **Dielectric Strength** (at sea level for 1 min.) coil to contact 5000 VAC between open contacts 1000 VAC between contact sets 3000 VAC (1.2/50 µs) 10 kV Surge voltage coil to contact Insulation Resistance 1000 MΩ (min.) at 20°C, 500 VDC, 50% RH Insulation coil to contacts Reinforced insulation (rated voltage: 250 VAC, pollution degree: 2, overvoltage category: II) Clearance coil to contacts ≥ 8.0 mm between contact sets ≥ 3.5 mm Creepage coil to contacts ≥ 8.0 mm between contact sets ≥ 6.5 mm at nominal coil voltage -40°C (-40°F) to 85°C (185°F) **Temperature Range** operating Vibration 0.062" (1.5 mm) DA at 10-55 Hz 10 g Shock P.B.T. polyester RT II (flux tight), RT III (wash tight) Enclosure protection category Terminals Tinned copper alloy, P. C. Soldering 270°C (518°F) max temperature max. time 5 seconds Cleaning 80°C (176°F) max. solvent temp. max. immersion time 30 seconds Dimensions length 29.0 mm (1.14") width 13.0 mm (0.51") height 25.9 mm (1.02") Weight 18 grams (approx.) Packing unit in pcs 50 per plastic tray / 500 per carton box UL 508, IEC 61810-1, RoHS, REACH Compliance



www.ZETTLER-group.com

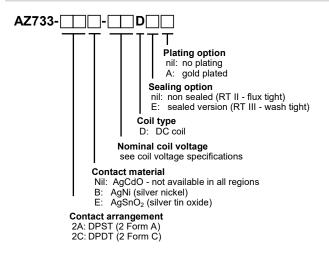
AZ733

COIL VOLTAGE SPECIFICATIONS

Nominal Coil	Must Operate	Max. Continuous	Resistance Ohm
VDC	VDC	VDC	± 10%
3	2.4	3.9	17
5	4.0	6.5	47
6	4.8	7.8	68
9	7.2	11.7	160
12	9.6	15.6	275
18	14.4	23.4	620
24	19.2	31.2	1100
48	38.4	62.4	4170
60	48.0	78.0	7000

Note: All values at 23°C (73°F), upright position, terminals downward.

ORDERING DATA



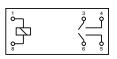
Example ordering data

AZ733-2AE-9D silver tin oxide, 9 VDC nominal coil voltage, flux tight AZ733-2AB-12DE silver nickel, 12 VDC nominal coil voltage, wash tight

WIRING DIAGRAM

Viewed towards terminals

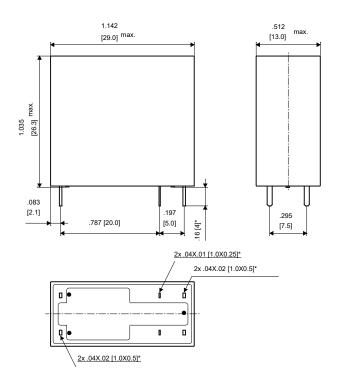
2 Form A





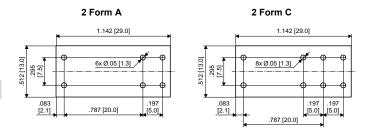
MECHANICAL DATA

Dimensions in inches with metric equivalents in parentheses. Tolerance: ±.01" Notes: * Pin dimensions for reference only and given without tin coating. ** Only for DPDT (2 Form C) contact arrangement versions.



PC BOARD LAYOUT

Layout recommendation. Viewed towards terminals. Dimensions in inches with metric equivalents in parentheses.



NOTES

- 1. All values at reference temperature of 23°C (73°F) unless stated otherwise.
- 2. Relay may pull in with less than "Must Operate" value.
- 3. "Max. Continuous Voltage" is the maximum voltage the coil can endure for a short period of time.
- 4. Coil suppression circuits such as diodes, etc. in parallel to the coil will lengthen the release time.
- 5. Relay adjustment may be affected if excessive shock is applied to the relay.
- 6. Relay adjustment may be affected if undue pressure is exerted on the relay case.
- 7. Specifications subject to change without notice.



AZ733

DISCLAIMER

This product specification is to be used in conjunction with the application notes which can be downloaded from the regional ZETTLER relay websites. The specification provides an overview of the most significant part features. Any individual applications and operating conditions are not taken into consideration. It is recommended to test the product under application conditions. Responsibility for the application remains with the customer. Proper operation and service life cannot be guaranteed if the part is operated outside the specified limits.

ZETTLER GROUP

Building on a foundation of more than a century of expertise in German precision engineering, ZETTLER Group is a world-class enterprise, engaged in the design, manufacturing, sales and distribution of electronic components. Our industry leadership is based on a unique combination of engineering competence and global scale.

For more information on other ZETTLER Group companies, please visit <u>zettler-group.com</u>. For support on this product or other ZETTLER relays, please visit one of the group sites below.

SITES FOR ZETTLER RELAYS

NORTH AMERICA

American Zettler, Inc. www.azettler.com sales@azettler.com

EUROPE

Zettler Electronics, GmbH www.zettlerelectronics.com office@zettlerelectronics.com

Zettler Electronics, Poland www.zettlerelectronics.pl office@zettlerelectronics.pl

CHINA

Zettler Group, China www.zettlercn.com relay@zettlercn.com

ASIA PACIFIC

Zettler Electronics (HK) Ltd. www.zettlerhk.com sales@zettlerhk.com



www.ZETTLER-group.com