

Product Search Data Sheet

Note: This datasheet may be out of date.

Please download the latest datasheet of PKLCS1212E40A1-R1 from the official website of Murata Manufacturing Co., Ltd.

http://www.murata.com/en/products/productdetail?partno=PKLCS1212E40A1-R1

PKLCS1212E40A1-R1



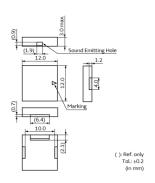






Appearance & Shape







Features

Taking advantage of extensive acoustic and mechanical design technology and high performance ceramics, Murata has developed SMD piezoelectric sounders that suit the thin, high-density design of electronic equipment.

Features

- 1. Small, thin and lightweight
- 2. High sound pressure level and clear sound
- 3. Reflowable
- 4. Tape & Reel supply



Applications

Automotive Usage	Infotainment
Other Usage	Automotive



Packaging Information

Packaging	Specifications	Standard Packing Quantity
-R1	Embossed Tape	1000

1 of 3

Attentior

- 1. This datasheet is downloaded from the website of Murata Manufacturing Co., Ltd. Therefore, it's specifications are subject to change or our products in it may be discontinued without advance notice. Please check with our sales representatives or product engineers before ordering.
- 2. This datasheet has only typical specifications because there is no space for detailed specifications.
- Therefore, please review our product specifications or consult the approval sheet for product specifications before ordering.





Product Search Data Sheet

Note: This datasheet may be out of date. $Please\ download\ the\ latest\ data sheet\ of\ PKLCS1212E40A1-R1\ from\ the\ official\ website\ of\ Murata$ Manufacturing Co., Ltd.

http://www.murata.com/en/products/productdetail?partno=PKLCS1212E40A1-R1

PKLCS1212E40A1-R1



Specifications

Not built-in
12.0×12.0×3.0 mm
4.0kHz
84dB (typ.)
75dB (min.)
[±1.5Vo-p,4.0kHz,square wave,
10cm]
±12.5Vo-p max.
-40°C to 85°C
-40°C to 85°C
SMD
External Drive
360mg

2 of 3

1. This datasheet is downloaded from the website of Murata Manufacturing Co., Ltd. Therefore, it's specifications are subject to change or our products in it may be discontinued without advance notice. Please check with our sales representatives or product engineers before ordering.

2. This datasheet has only typical specifications because there is no space for detailed specifications.

Therefore, please review our product specifications or consult the approval sheet for product specifications before ordering.



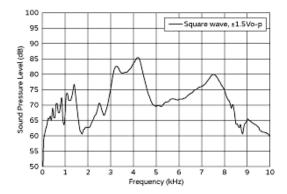
 ${\it Please download the latest datasheet of PKLCS1212E40A1-R1 from the official website of Murata}$ Manufacturing Co., Ltd.

http://www.murata.com/en/products/productdetail?partno=PKLCS1212E40A1-R1

Note: This datasheet may be out of date.

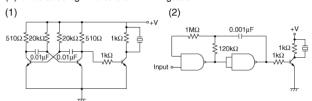
PKLCS1212E40A1-R1





The following are examples of externally driven circuits.

- (1) Unstable multi-vibrator using Tr.
- (2) Circuits using inverters or NAND gates.



Frequency Response

Recommended Circuit

3 of 3

Attention

- 1. This datasheet is downloaded from the website of Murata Manufacturing Co., Ltd. Therefore, it's specifications are subject to change or our products in it may be discontinued without advance notice. Please check with our sales representatives or product engineers before ordering.
- 2. This datasheet has only typical specifications because there is no space for detailed specifications.
- Therefore, please review our product specifications or consult the approval sheet for product specifications before ordering.

