POSC12100A-1555 series

12V / 1A Wall mounted type AC/DC adaptor



■ Features:

- Universal AC input / Full range
- ErP step II / CEC level VI compliance
 - MTBF > 100.000 h
- Protections: Overload / Short circuit / Over Voltage











MODEL	POSC12100A-1555			
ОUТРUТ				
Rated Voltage	12V			
Rated Current	1A			
Current Range	0 ÷ 1A			
Rated Power	12W			
Line Regulation	± 5%			
Load Regulation	± 5%			
Tolerance [3]	± 8%			
Ripple & Noise (max.) [2]	200mV _{P-P}			
Rise Time [4]	100ms / 230VAC at 10% to 90% load			
Hold up Time (typ.)	3ms / 230VAC at full load			

INPUT	
Voltage Range	90 ÷ 264VAC
Frequency Range	47 ÷ 63Hz
Efficiency (typ.)	82.96% - Input115/230Vac / Average(25%+50%+75%+100%)/4
AC Current (typ.)	0.4A / 230VAC
No load Power Consumption (max.)	<0.10W

PROTECTIONS			
Overload	1.1A-1.8A		
	Auto-recovery.		
Short Circuit	Type: hiccup mode, auto-recovery.		
Over Voltage	Type: auto-recovery.		

POSC12100A-1555 series



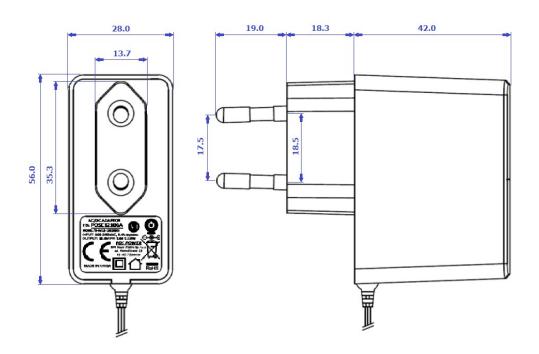
12V / 1A Wall mounted type AC/DC adaptor

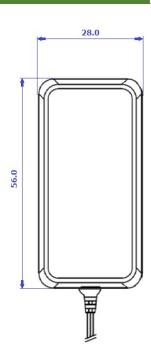
WORKING ENVIRONMENT		
Working Temperature	-5°C ÷ 40°C	
Working Humidity	5 ÷ 95% RH non-condensing	
Storage Temperature and Humidity	-40°C ÷ 85°C, 5 ÷ 90% RH non-condensing	

SAFETY and EMC REGULATIONS			
Safety Standards	Compliance to EN 62368		
Withstand Voltage	IN/OUT: 3.6kVAC		
Isolation Resistance	IN/OUT: 50MΩ/500VDC/25°C/70%		
EMC Emission	Compliance to EN55032		
EMC Immunity	Compliance to EN61000-4-2, -3, -4, -5		
Harmonic Current	Compliance to EN61000-3-3; EN61000-3-2		

OTHERS		
DC wire and plug	Wire: 22AWG*2C, length = 1500mm Plug: 1.5/5.5mm	
Net Weight / Dimensions	67g / 56.0 x 28.0 x 42.0mm (L x W x H)	

MECHANICAL SPECIFICATION



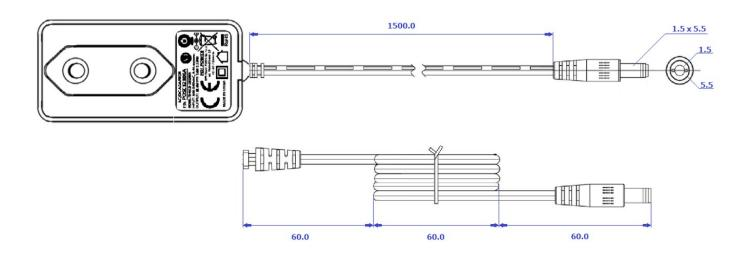


POSC12100A-1555 series

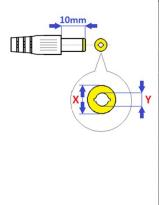


12V / 1A Wall mounted type AC/DC adaptor

MECHANICAL SPECIFICATION: DC wire and plug



MODEL	DC PLUG	X [mm}	Y [mm]	Polarity	
POSC12100A-2555	2.35x0.7mm	2.35	0.7	center positive	10mn
POSC12100A-1555	5.5x1.5mm	5.5	1.5	center positive	
POSC12100A-1740	3.5x1.3mm	3.5	1.3	center positive	
POSC12100A-1748	4.0x1.7mm	4.0	1.7	center positive	/4
POSC12100A-CN	4.8x1.7mm	4.8	1.7	center positive	(X
POSC12100A-2555-CN	5.5x2.1mm	5.5	2.1	center negative	
POSC12100A-1335-CN	5.5x2.5mm	5.5	2.5	center negative	
POSC12100A-1740-CN	3.5x1.3mm	3.5	1.3	center negative	
POSC12100A-1748-CN	4.0x1.7mm	4.0	1.7	center negative	
POSC12100A-2555	4.8x1.7mm	4.8	1.7	center negative	



 $^{1. \}textit{ All parameters NOT specially mentioned are measured at 230VAC input, rated load and 25 °C of ambient temperature.} \\$

^{2.} Ripple & noise are measured at 20MHz of bandwidth by using a 12" twisted pair-wire terminated with a 0.1μ F i 47μ F parallel capacitor.

^{3.} Tolerance includes set up tolerance, line regulation and load regulation.

^{4.} Setup and rise time is measured from 0 to 90% rated output voltage.

^{5.} Power supply is considered as component not indented to apply by end-user. Power supply meets safety and EMC standards however the final equipment with power supply must be re-quality to comply with EMC Directives.